AGENDA SOUTH PLACER FIRE DISTRICT BOARD OF DIRECTORS Wednesday, May 8th, 2024

1. 6:00 p.m. Regular Session -

A. In Person at Station 17, Portable Conference/Training Room

B. To watch the meeting online, use the link https://tinyurl.com/53nv5nfc

i. Any public member may provide written comment to the Board before the meeting by emailing the Secretary at kmedeiros@southplacerfire.org. If you are commenting on a particular item on the agenda, please identify the agenda item number and letter. Any comment of 500 words or less (per person, per item) will be read into the record if: (1) the subject line includes "COMMENT TO BOARD FOR [DATE OF] MEETING – PLEASE READ"; and (2) it is received by the Secretary by 5:00 p.m. the day of the meeting. Please be aware that any public comments requesting to be read aloud that do not specify a particular agenda item number will be read aloud during the general public comment portion of the agenda. Due to potential technological delays in transmission, the public is encouraged to submit any comments to the Secretary early to ensure they are received in time to be read into the record.

2. Flag Salute

3. Closed Session

At any time during the regular Session, the legislative body may adjourn to a closed session to confer with real property negotiators, labor negotiators, or legal counsel regarding existing or anticipated litigation. The legislative body may also adjourn to a closed session to consider liability claims, threats to public services or facilities, public employee appointment, public employment, public employee performance evaluation, or public employee discipline/dismissal/release.

4. Public Comment

Persons who wish to speak to the Board regarding an item not on tonight's agenda or wish to ask the Board to pull an item from the Consent Calendar may do so now. Please submit the Public Comment form to the Board Secretary before the commencement of the Board Meeting. When called upon, please come to the podium, state your name and address, and limit your remarks to three (3) minutes.Please be aware that the California Government Code prohibits the Board from taking any immediate action on an item that does not appear on the agenda unless the item meets stringent statutory requirements. However, your concerns can be referred to the Staff for review and reported back to the Board at a later date. Comments on agenda items, including items pulled from the Consent Calendar, will be allowed at this time or when the Board considers them.

5. Consent Agenda (Single Motion Needed)

All matters listed under the Consent Agenda are considered routine and will be enacted by one motion. There will be a separate discussion of these items if a member of the Board of Directors, audience, or Staff requests a specific item to be removed from the Consent Agenda for separate action. Any item removed will be considered after the motion to approve the Consent Agenda.

- A. Approval of the Agenda
- B. Approval of the Minutes
- C. Authorization of Deposits:

Ambulance Consolidated Mitigation Fees Plans/Inspections Cell Tower Leases MVA Fire Recovery Report Fee LUSD Stn. 19 Rent	\$144,270.53 \$36,796.71 \$43,722.00 \$6,663.94 \$1,562.20 \$50.00 \$3,000.00
TOTAL	<u>\$236,065.38</u>
Approval of the May 2024 Expenditures:	\$920,848.66

E.	Personnel Items	
	Separations:	One suppression personnel
	Promotions:	None
	Reassignments:	None
	New Hires:	None
	Interns/Volunteers:	None

6. Special Presentation: None.

7. Old Business:

D.

A. <u>District Master Plan:</u> Staff recommends discussion and adoption of the Master PG#18 Plan

8. New Business

- A. <u>Resolution of Intention to Continue Assessments for Fiscal Year 2024-</u> <u>2025:</u> Staff recommends discussion and adoption of Resolution No. 08-2023/24 Preliminarily Approving Engineer's Report and Providing the Notice of Hearing for the South Placer Fire Protection District, Fire Protection and Emergency Response Services Assessment.
- B. <u>FY 2023/2024 3rd Quarter Budget Report:</u> The Chief recommends a short PG#58 presentation on the FY 2022/23 budget status.
- C. <u>Election Services Request:</u> Staff recommends approval of Resolution PG#63 requesting election services from Placer County for the November 5, 2024 election, for four expiring Board of Director positions.
- D. <u>Fire Risk Management Services (FRMS) Election:</u> Staff recommends that the PG#67 Board consider nomination of SPFD personnel for a position on the FRMS board.

9. Information and Discussion:

A. <u>Community Facilities District Update (CFD)</u> : Staff will provide an update on the CFD process.	PG#68
10. Correspondence	PG#69
11. Chief's Report: Staff recommends a monthly District update	PG#70
12. Labor Report	
13. Functions	

- 14. Board/Staff Comments
- 15. Future Agenda Items
- 16. Adjournment

Next Board Meeting: June 12th, 2024

SOUTH PLACER FIRE DISTRICT BOARD OF DIRECTORS Regular Board Meeting Minutes April 10, 2024

REGULAR BUSINESS

The South Placer Fire District Board of Directors regular meeting was called to order on Wednesday, April 10, 2024, at 6:00 p.m. by President, Tracy Randall.

Absent:

None

Board Present: Tracy Randall, President Chris Gibson, Vice President (arrived at 6:14 p.m.) Ken Musso, Clerk Teresa Ryland, Director Gary Grenfell, Director Dan Bajtos, Director Mike Johnson, Director

<u>Staff in Attendance</u>: Fire Chief, Mark Duerr Deputy Chief, Matt Feeley Division Chief, Jeff Ingolia Battalion Chief Paramedic, Kelly Moretti

Division Chief, James Magnuson Captain Paramedic, Nick Paskey Firefighter Paramedic, Dustin Ogden Engineer Paramedic, Pat Patterson

Public Comment: None

<u>Consent Agenda:</u> Director Musso made a motion to approve the consent agenda. Director Bajtos made a second to the motion.

Ayes: Grenfell, Randall, Bajtos, Ryland, Musso, Johnson Noes: None Abstain: None Absent: Gibson Carried

Special Presentation: None

OLD BUSINESS

District Master Plan: Staff recommends discussion and approval of the Master Plan. A formal presentation was given by staff of AP Triton at last month's meeting. The board needed additional time to review the report and requested the item be returned for additional discussion at the April meeting. Chief Duerr noted that many changes and corrections have been made since then, with additional revisions still needed to the facts and data in the formal report. It was noted that the report did not discuss the use of cross-staffing within the District, and cost estimates to re-open stations were underestimated. Chief Duerr reported that he has met with staff to discuss the report with many questions regarding the many recommendations and the costs to accomplish these goals. He noted that the plan should be considered a long-term goal for the next 15-20 years, with the strategic plan applying to the District's short-term goals. Director Ryland expressed her disappointment that the report did not discuss the best deployment plan or station locations for optimal response times. Chief Duerr recommended adopting the report at the next regular meeting, following additional data corrections and grammatical errors. The board agreed to further review the Master Plan report at the May board meeting.

NEW BUSINESS

<u>Fire Impact Fee Program 2024 Annual Adjustment</u>: Staff recommends an update on the annual adjustment for the fire impact fee. Every year, the District adopts the appropriate index for the preceding calendar year as an automatic annual adjustment for inflation to the Fire Impact fees. The inflation index for the preceding year is 0.2% per the San Francisco engineering cost index. Therefore, no change is needed to the current fees charged, and staff will sustain the current fee schedule. Chief Duerr concluded that this information was presented for discussion purposes only, and no action is required at this time.

<u>Emergency Medical Services (EMS) Fee Adjustment Discussion</u>: Staff recommends reviewing and discussing the current ambulance rate schedule and area rate process. Chief Duerr noted that the costs and fees for the ambulance transporting service were reviewed last month, and a .3% drop in the CPI brought negative changes to the EMS fees, thereby reducing the current rates. The current original ordinance allows the District to adopt the residing CPI, but there is no current floor should the CPI index become negative. President Randall noted that operating costs for the District are not going down. The board agreed and asked Chief Duerr to amend the ordinance to have a floor of zero CPI for approval in a future meeting.

<u>Designation of Applicant's Agent Resolution for Non-State Agencies</u>: Staff recommends adopting the resolution to obtain federal financial assistance for existing and future grant program(s). This is a standard procedure. Every three years, a new resolution must be submitted to the Office of Emergency Services (OES), designating the Applicant's Agent for non-state agencies to sign any OES documentation. Director Gibson motioned to approve the Designation of Applicants Resolution approving the Fire Chief and Deputy Fire Chief as authorized agents for the South Placer Fire District. Director Ryland made a second to the motion.

Ayes: Gibson, Grenfell, Randall, Bajtos, Ryland, Johnson, Musso Noes: None Abstain: None Absent: None Carried

INFORMATION AND DISCUSSION

<u>Community Facilities District Update:</u> Staff will provide an update on the CFD process. Chief Duerr reported that meetings have occurred to discuss the process with the Town of Loomis and Placer County Planning Department. The next step is waiting for both agencies to approve the CFD formally. The District has contacted one property owner ready to join the CFD, which would initiate the tax. Chief Duerr continued that he will have an additional meeting with the Capital Public Finance Group to establish a baseline and discuss the next steps.

<u>District Operational Update</u>: Staff recommends discussing District operations after recent changes. Chief Duerr began by saying that the call volume was 292 calls, down from March last year. Station 17 and Station 18 had the most call volume by station, followed by Station 16 and Station 20. Calls by apparatus: Medic 16, Engine 17, Engine 16. There were four total fires in District: 1 vehicle, 1 vegetation, 2 mutual aids. Ambulance response times were at 97% within SSV guidelines. Turn-out times dropped to 1.39, while travel times were at 10.52 in March.

<u>Correspondence:</u> One PARS financial statement for the month of February.

Chief's Report:

- Hiring process in progress with final date extended to 4/11 due to website issues. 14 applications at closing. Interviews are scheduled for firefighters on 4/22, and Firefighter Trainees will be scheduled after 4/11.
- New website up and running.
- Personnel Committee met and discussed deployment recommendations with labor.

- CPR updates complete.
- SCBA update complete.
- Community survey out today to 400 people
- Fire Prevention department: Total permits down, square footage down, fee revenue down, new • starts up. Inspections completed up; plan reviews submitted down.
- Overtime in January: 40% due to open positions, sick leave 21%, Vacation 19%
- Volunteer vs. mandatory overtime hours: 26% mandatory, 74% volunteer. •
- Overtime hours consistent, overtime dollars ranging \$50-60 per pay period. ٠
- Leave usage year over year: same as last year.

Labor Report: No Report

Functions: CPR training at Granite Bay High School for 200 freshmen, 4/15 Elks Lodge public safety award for recognition for Firefighter Paramedic Dustin Ogden, Costco opening 5/23, Open House Station 20 June 8

Board/Staff Comments: Director Bajtos inquired whether the truck skills were being maintained. Deputy Chief Feeley noted that the truck is out of service and only used for special events- noting that should it return to service, there would be training to refresh skills. Chief Duerr reported that he had submitted for the Safer Grant, which was at a requested cost of \$2.8 million to bring staffing to 3/0.

Future Agenda Items: Master Plan Report, EMS Fee CPI, CFD Approval of Resolution of Intention

There being no further business to come before the Board, the meeting adjourned at 6:48 p.m. The next regular meeting will be held on Wednesday, May 08, 2024.

Respectfully submitted,

athy Mediiroz

Recording Secretary, Kathy Medeiros

South Placer Fire District CHECKBOOK REGISTER REPORT Bank Reconciliation

Ranges:	From:	To:		From:	To:
Checkbook ID	First	Last	Number	First	Last
Description	First	Last	Date	4/3/2024	5/1/2024
User-Defined 1	First	Last	Туре	Check	Check

Sorted By: Date Include Trx: Reconciled, Unreconciled

Checkbook ID	Description		User-Defined 1		Current B	alance	
			Paid To/Rcvd From Rec				
DIACED COUNTY	County Of Place	or			\$300	105 /3	
24607	4/30/2024	CHK	AFLAC	No	PMCHK00001063	\$1,036.16	
24608	4/30/2024	CHK	Bank of New York Mellon	No	PMCHK00001063	\$287,701.25	
24609	4/30/2024	CHK	California Assn of Prefessio	No	PMCHK00001063	\$29.50	
24610	4/30/2024	CHK	AFLAC Bank of New York Mellon California Assn of Prefessio California Assn of Prefessio NGLIC C/O Superior Vision Se P.E.R.S PRINCIPAL MUTUAL	No	PMCHK00001063	\$1,150.50	
24611	4/30/2024	CHK	NGLIC C/O Superior Vision Se	No	PMCHK00001063	\$821.96	
24612	4/30/2024	CHK	P.E.R.S	No	PMCHK00001063	\$100,390.00	
24613	4/30/2024	CHK	PRINCIPAL MUTUAL	No	PMCHK00001063	\$6,616.37	
24614	4/30/2024	CHK	PRINCIPAL MUTUAL Sacramento Area Fire Fighter Sacramento Area Fire Fighter	No	PMCHK00001063	\$2,563.20	
24615	4/30/2024	CHK	Sacramento Area Fire Fighter	No	PMCHK00001063	\$2,492.00	
24616	4/30/2024	CHK	TASC/ Total Admin Service	No	PMCHK00001063	\$5,147.17	
24617	4/30/2024	CHK	TASC/ Total Admin Service	No	PMCHK00001063	\$234.78	
24618	4/30/2024	CHK	TASC/ Total Admin Service	No	PMCHK00001063	\$5,147.17	
24619	4/30/2024	CHK	Voya Financial Trust Co.	No	PMCHK00001063	\$16,261.61	
24620	4/30/2024	CHK	TASC/ Total Admin Service TASC/ Total Admin Service Voya Financial Trust Co. Voya Financial Trust Co.	No	PMCHK00001063	\$15,987.27	
14 Transac	tion(s)					\$445,578.94	\$0.00
WELLS FARGO OP	Wells Fargo Op	eratin	g Account AP Triton, LLC		\$106,	498.78	
28627	4/18/2024	CHK	AP Triton, LLC	No	PMCHK00001062	\$2,232.60	
28628	4/18/2024	CHK	Ben's Door and Gate	No	PMCHK00001062	\$1,000.00	
28629	4/18/2024	CHK	Bromley, Taylor Capital Public Finance Group COLLEGE OAK TOWING	No	PMCHK00001062	\$400.02	
28630	4/18/2024	CHK	Capital Public Finance Group	No	PMCHK00001062	\$4,085.00	
28631	4/18/2024	CHK	COLLEGE OAK TOWING	No	PMCHK00001062	\$680.63	
28632	4/18/2024	CHK	Fire Risk Management Service	No	РМСНК00001062	\$375.634 00	
28633	4/18/2024		GRAINGER, W.W.	No	PMCHK00001062	\$43.66 \$140.50 \$508.75	
28634	4/18/2024	CHK	Golden State Emergency Vehic	No	PMCHK00001062	\$140.50	
28635	4/18/2024	CHK	HARRIS INDUSTRIAL GASES	No	PMCHK00001062	\$508.75	
28636	4/18/2024		Herbert P. Sears Co., Inc.	No	PMCHK00001062	\$119.55	
28637	4/18/2024	CHK	Interwest Consulting Group I	No	PMCHK00001062	\$11,684.07	
28638	4/18/2024	CHK	JRB Pest and Sanitation Kingsley Bogard, LLP Kolster, Kenneth	No	PMCHK00001062	\$310.00	
28639	4/18/2024	CHK	Kingsley Bogard, LLP	No	PMCHK00001062	\$1,202.50	
28640	4/18/2024	CHK	Kolster, Kenneth	No	PMCHK00001062	\$400.02	
28641			LIFE ASSIST				
28642	4/18/2024		Law Offices of William D. Ro	No	PMCHK00001062	\$3,495.00	
28643	4/18/2024	CHK	Mission Uniform Services NETWORK DESIGN ASSOC	No	PMCHK00001062	\$30.82	
20044	4/10/2024	CIII		No			
28645	4/18/2024		Placer County Water Agency	No	PMCHK00001062	\$441.85	
28646		CHK	Quill Corporation	No	PMCHK00001062	\$586.44	
28647		CHK	Recology Auburn Placer	No	PMCHK00001062	\$991.70	
28648		CHK	SAMBA Holdings Inc	No	PMCHK00001062	\$106.23	
28649	4/18/2024	CHK	TIFCO INDUSTRIES	No	PMCHK00001062	\$128.06	
28650	4/18/2024	CHK	WITTMAN ENTERPRISES, LLC	No	PMCHK00001062	\$4,459.32	
28651	5/1/2024	CHK	Backflow Technologies, Inc.	No	PMCHK00001064	\$309.00	
28652	5/1/2024	СНК	BART INDUSTRIES	No	PMCHK00001064	\$71.47	
28653	5/1/2024	СНК	CAPITAL CLUTCH & BRAKE	No	PMCHK00001064	\$373.16	
28654	5/1/2024	СНК	Capital Public Finance Group		PMCHK00001064	\$4,730.00	
28655	5/1/2024	СНК	CUMMINS Pacific, LLC	No	PMCHK00001064	\$770.00	
28656	5/1/2024	CHK	Consolidated Communications		PMCHK00001064	\$742.65	
28657	5/1/2024	СНК	DAWSON OIL	No	PMCHK00001064	\$7,555.54	7
28658	5/1/2024	CHK	DC Solar Electric Inc.	No	PMCHK00001064	\$2,584.78	7

South Placer Fire District CHECKBOOK REGISTER REPORT Bank Reconciliation

Page: 2 User ID: kmedeiros

Checkbook ID	Description		User-Define	d 1	Current Bala	ance	
Number	Date	Туре	Paid To/Rcvd From	Reconcil	ed Origin	Payment	Deposit
28659	5/1/2024	СНК	Echelon Front, LLC	No	РМСНК00001064	\$10,000.00	
28660	5/1/2024	CHK	FAIRA	No	PMCHK00001064	\$11,250.50	
28661	5/1/2024	CHK	FOLSOM LAKE FORD	No	PMCHK00001064	\$174.85	
28662	5/1/2024	CHK	GRAINGER, W.W.	No	PMCHK00001064	\$50.41	
28663	5/1/2024	CHK	Kolster, Kenneth	No	PMCHK00001064	\$158.43	
28664	5/1/2024	CHK	LIFE ASSIST	No	PMCHK00001064	\$2,098.49	
28665	5/1/2024	CHK	NETWORK DESIGN ASSOC	No	PMCHK00001064	\$1,583.58	
28666	5/1/2024	CHK	PG & E	No	PMCHK00001064	\$2,517.53	
28667	5/1/2024	CHK	PLACER CO. DEPT. OF PUBLI	C W No	PMCHK00001064	\$5,589.73	
28668	5/1/2024	CHK	Placer Doors & Gates	No	PMCHK00001064	\$505.00	
28669	5/1/2024	CHK	RIVERVIEW INTERNATIONAL	No	PMCHK00001064	\$655.20	
28670	5/1/2024	CHK	T-Mobile	No	PMCHK00001064	\$1,013.42	
28671	5/1/2024	CHK	US Bank Corporate Payment	Sy No	PMCHK00001064	\$6,922.94	
28672	5/1/2024	CHK	Xerox Financial Services	No	PMCHK00001064	\$2,550.99	
46 Trans	saction(s)					\$475,269.72	\$0.00

60 Total Transaction(s)

Ranges:	From:	То:		From:	To:
Vendor ID	First	Last	Checkbook ID	PLACER COUNTY	WELLS FARGO OP
Vendor Name	First	Last	Check Number	First	Last
Check Date	4/3/2024	5/1/2024			

Sorted By: Checkbook ID

Distribution Types Included: PURCH

Vendor ID	Vendor Name	Checkbook ID Check Numb	er	Check Date	Check Amount
Voucher Number		Original Vou	cher Amount		
A212	AFLAC 763054 April Type Account PURCH 0-000-1550-000	PLACER COUNTY 24607		4/30/2024 Debit \$1,036.16	\$1,036.16 Credit
B174 37428	Bank of New York Mellon 37428 COP B Type Account PURCH 0-000-1552-001 PURCH 0-000-1552-002	ond	\$287,701.25 ipal rest	4/30/2024 Debit \$175,000.00 \$112,701.25	Credit \$0.00
C273 37429	California Assn of Prefession 5/2024 NS LTD 5/202 Type Account PURCH 0-000-0215-000	a PLACER COUNTY 24609 4 NSafety LTD Description Group Insurance Payable	\$29.50	4/30/2024 Debit \$29.50	\$29.50 Credit \$0.00
C273 37430	туре Ассоинс	4 Salety LTD	\$1,150.50	4/30/2024 Debit \$1,150.50	Credit
N115 37431	Type Account	024 vision premium	\$821.96	4/30/2024 Debit \$821.96	\$821.96 Credit \$0.00
P101 37432	Type Account PURCH 0-000-0215-000	024 premium Description Group Insurance Payable OPEB Obligation Payable		Debit \$22,209.74 \$15,658.16	Credit \$0.00 \$0.00
P159 37433	PRINCIPAL MUTUAL 5-2024 DENTAL May 2 Type Account PURCH 0-000-1550-000	PLACER COUNTY 24613 024 dental premium Description Agency Share Insurance	\$6,616.37	4/30/2024 Debit \$6,616.37	\$6,616.37 Credit \$0.00
SO43 37434	Sacramento Area Fire Fighters PP20 UNION 2024 EE Un Type Account PURCH 0-000-0218-000	PLACER COUNTY 24614 ion dues PP 20 Description Union Dues Payable	\$2,563.20	4/30/2024 Debit \$2,563.20	\$2,563.20 Credit \$0.00
S043	Sacramento Area Fire Fighters	PLACER COUNTY 24615		4/30/2024	\$2, 9 2.00

		Checkbook ID Check Number		Check Date	
Voucher Number	Invoice Number		. Voucher Amount	-	
37435	PP21 UNION 2024 EE Type Account	Union dues PP 21	\$2,492.00		Credit
T160 37436	PP21 DC/MR 2024 EE	/ER DC/MR PP 21	\$5,147.17	4/30/2024	\$5,147.17
	Type Account PURCH 0-000-0216-000 PURCH 0-000-1550-000 PURCH 0-000-1550-000			Debit \$961.49 \$3,828.01 \$357.67	Credit \$0.00 \$0.00 \$0.00
T160 37437	IN3085284 6-		\$234.78	4/30/2024 Debit	\$234.78 Credit
	Type Account PURCH 0-000-0215-000	Group Insurance Payable		\$234.78	\$0.00
T160 37460	TASC/ Total Admin Service PP 22 2024 DC/MR EE		\$5,147.17	4/30/2024	\$5,147.17
	Type Account PURCH 0-000-0216-000 PURCH 0-000-1550-000 PURCH 0-000-1550-000	Flexible Benefits Payabl Agency Share Insurance		Debit \$961.49 \$3,828.01 \$357.67	
V125 37438	PP20 DEF COMP 2024 EF	PLACER COUNTY 24619 /ER Def Comp PP 20 Description 457 Deferred Comp. Payak 457 Deferred Comp. Payak	\$16.261 61	4/30/2024 Debit \$15,338.41 \$923.20	\$16,261.61 Credit \$0.00 \$0.00
V125 37439	Voya Financial Trust Co. PP21 DEF COMP 2024 EE Type Account PURCH 0-000-0214-000 PURCH 0-000-0214-000	/ER Def Comp PP 21 Description 457 Deferred Comp. Payak	ole	4/30/2024 Debit \$15,087.15 \$900.12	\$15,987.27 Credit \$0.00 \$0.00
A245 37423	AP Triton, LLC 2024-222 St Type Account PURCH 0-000-2043-000	WELLS FARGO OP 28627 rategic Plan, installment Description Legal/Consulting Fees	\$2,232.60	4/18/2024 Debit \$2,232.60	\$2,232.60 Credit \$0.00
B106 37384		WELLS FARGO OP 28628 ll-up door repair	\$1,000.00	4/18/2024	\$1,000.00
	Type Account PURCH 0-000-2225-001	Description 6900 Eureka Road		Debit \$1,000.00	Credit \$0.00
B202 37385		WELLS FARGO OP 28629 zMat IC class fee	\$400.02	4/18/2024	\$400.02
	Type Account PURCH 0-000-2040-000	Description Education/Training		Debit \$400.02	Credit \$0.00
C156 37386	-	up, WELLS FARGO OP 28630 mm Fac Dist consulting Description	\$4,085.00	4/18/2024 Debit	\$4,085.00 1 G edit

Vendor ID	Vendor Name	Checkb	ook ID	Check Number		Check Date	Check Amount
Voucher Number	Invoice Nu			Original V	/oucher Amount		
		-000-2043-000					
C242 37387	COLLEGE OAK 1 576101	TOWING WEL	LS FARGO OP to Sta 17	28631	\$680.63	4/18/2024	\$680.63
	Type Ac PURCH 0-	Eng 18 tow - ccount -000-2222-829	Description 2022 Pierce	Freightlines		Debit \$680.63	Credit \$0.00
F175 37388	FRMS-2023-	nagement Services WEL -0146-4 Workers Com	p Ins, Qtrs	3&4 \$3	75,634.00	4/18/2024	
	11	.ccount -000-1315-000	Description Workmans Co			Debit \$375,634.00	Credit \$0.00
G110 37389	9061344058	W. WEL 8 Hole saws	LS FARGO OP	28633	\$43.66	4/18/2024	\$43.66
	Type Ac PURCH 0-	.ccount -000-2222-000	Description Automotive		es	Debit \$43.66	Credit \$0.00
G204 37424		Emergency Vehicle WEL Side marker		28634		4/18/2024	\$140.50
	Type Ac	.ccount -000-2222-830	Description			Debit \$140.50	Credit \$0.00
H141 37390		TRIAL GASES WEL 9 Cylinder re:		28635	\$277.05	4/18/2024	\$508.75
	Type Ac PURCH 0-	-000-2130-000				Debit \$277.05	Credit \$0.00
37391	0001941579 Type Ad	9 Cyliner ren	tal Description		\$177.85	Debit	Credit
		-000-2130-000	Oxygen			\$177.85	\$0.00
37392	21	9 Cylinder re: .ccount -000-2130-000	Description		\$53.85	Debit \$53.85	Credit \$0.00
	FURCH U-	-000-2130-000	Oxygen			\$J 3 .0J	20.00
H190 37393	0113251524	ears Co., Inc. WEL 403310000 Collection	service comm	issio	\$119.55	4/18/2024 Debit	\$119.55
		account -000-2025-000	Description Ambulance B	illing Service:	5	\$119.55	Credit \$0.00
I134 37394	305413	nsulting Group Inc WEL March servi	ces	\$1	11,684.07	4/18/2024	\$11,684.07
		account -000-2043-001	Description Prevention	Consulting Fee:	5	Debit \$11,684.07	Credit \$0.00
J128 37395	JRB Pest and 83016	l Sanitation WEL Monthly bil			\$90.00	4/18/2024	\$310.00
		ecount -000-2225-001	Description 6900 Eureka			Debit \$90.00	Credit \$0.00

Page: 4 User ID: kmedeiros

Vendor Name	Checkbook ID Check Numbe	r 	Check Date	Check Amount
Invoice Number				
83018 Type Account PURCH 0-000-2225-(Monthly billing Description 028 5840 Horseshoe Bar Rd	\$130.00	Debit \$130.00	Credit \$0.00
83019 Type Account PURCH 0-000-2225-(Monthly billing Description 005 3505 Auburn Folsom Roa	\$90.00 d	Debit \$90.00	Credit \$0.00
31897	February services	\$1,202.50	4/18/2024	\$1,202.50
PURCH 0-000-2010-0	000 Labor Legal Fees		\$162.50 \$1,040.00	
37399	HazMat IC class fee	\$400.02	4/18/2024	\$400.02 Credit
PURCH 0-000-2040-(000 Education/Training		\$400.02	\$0.00
LIFE ASSIST 1422451	WELLS FARGO OP 28641 Various supplies	\$2,755.24	4/18/2024	\$4,121.33
			Debit \$2,632.99	Credit \$0.00
		\$95.04	Debit	Credit
			\$95.04	
Type Account	Description	\$71.21	Debit \$71.21	Credit \$0.00
Type Account	Description	ŞI,322.09	Debit \$1,322.09	Credit \$0.00
11695	EMS legal services	\$3,495.00	4/18/2024	\$3,495.00
Type Account PURCH 0-000-2043-(Description Description Legal/Consulting Fees		Debit \$3,495.00	Credit \$0.00
521350948	Weekly billing	\$30.82	4/18/2024	\$30.82
Type Account PURCH 0-000-2042-(coveralls	Debit \$30.82	Credit \$0.00
		\$195.00	4/18/2024	\$260.00
			Debit \$195.00	Credit \$0.00
	Invoice Number 83018 Type Account PURCH 0-000-2225-(83019 Type Account PURCH 0-000-2225-(Kingsley Bogard, LLP 31897 Type Account PURCH 0-000-2010-(PURCH 0-000-2010-(PURCH 0-000-2040-(LIFE ASSIST 1422451 Type Account PURCH 0-000-2127-(1423256 Type Account PURCH 0-000-2127-(1424340 Type Account PURCH 0-000-2127-(1426157 Type Account PURCH 0-000-2042-(MISSION UNIFORM SERVICE S1350948 Type Account PURCH 0-000-2042-(NETWORK DESIGN ASSOC 91130 Type Account	Invoice Number Origin S3018 Monthly billing Type Account Description FURCH 0-000-2225-028 5840 Horseshoe Bar Rd S3019 Monthly billing Type Account Description FURCH 0-000-2225-005 3505 Auburn Folsom Roa Kingsley Bogard, LLP WELLS FARGO OP 28639 31897 February services Type Account Description FURCH 0-000-2010-000 Labor Legal Fees FURCH 0-000-2043-000 Legal/Consulting Fees Kolster, Kenneth WELLS FARGO OP 28640 37399 HazMat IC class fee Type Account Description FURCH 0-000-2040-000 Education/Training LIFE ASSIST WELLS FARGO OP 28641 1422451 Various supplies Type Account Description FURCH 0-000-2127-000 Medical Supplies 1423256 Medication Type Account Description FURCH 0-000-2127-000 Medical Supplies 1424340 Medical bag Type Account Description FURCH 0-000-2127-000 Medical Supplies 1426157 Various supplies Type Account Description FURCH 0-000-2127-000 Medical Supplies 1426157 Various supplies Type Account Description FURCH 0-000-2127-000 Medical Supplies 1426157 Various supplies Type Account Description FURCH 0-000-2127-000 Medical Supplies 1426157 Various supplies Type Account Description FURCH 0-000-2127-000 Medical Supplies 1426157 Various supplies Type Account Description FURCH 0-000-2127-000 Medical Supplies 1426157 Various supplies Type Account Description FURCH 0-000-2127-000 Medical Supplies 1426157 Various Supplies 1426157 Various Supplies Type Account Description FURCH 0-000-2043-000 Legal/Consulting Fees Type Account Description FURCH 0-000-2043-000 Legal/Somethy Description FURCH 0-000-2042-000 Laundry Service/Shop C	Invoice NumberOriginal Voucher Amount33018Monthly billing\$130.00TypeAccountDescriptionFURCH0-000-2225-028\$840 Horseshoe Bar Rd33019Monthly billing\$90.00TypeAccountDescriptionFURCH0-000-2225-0053505 Auburn Folsom RoadKingsley Bogard, LLPWELLS FARGO OP2863931897February services\$1,202.50TypeAccountDescriptionFURCH0-000-2010-000Labor Legal FeesFURCH0-000-2010-000Legal/Consulting FeesKolster, KennethWELLS FARGO OP2864037399HazMat IC class fee\$400.02TypeAccountDescriptionFURCH0-000-2127-000Education/TrainingLIFE ASSISTWELLS FARGO OP286411422451Various supplies\$2,755.24TypeAccountDescriptionPURCH0-000-2127-000Medical Supplies1423256Medication\$95.04TypeAccountDescriptionPURCH0-000-2127-000Medical Supplies1426157Various supplies\$1,322.09TypeAccountDescriptionPURCH0-000-2043-000Legal/Consulting FeesLaw Offices of William D. Ross WELLS FARGO OP2864211695ENS legal services\$3,495.00TypeAccountDescriptionPURCH0-000-2043-000Legal/Consulting FeesMission Uniform Service	Invoice NumberOriginal Wouther Amount83018Monthly billing\$130.00NypeAccountDeworiptionFURCE0-000-2225-028\$840 Horseshoe Bar Rd\$130.0083019Monthly billing\$90.00TypeAccountDescriptionBebitTypeAccountDescriptionBebitRingsley Bogard, LPWELLS FARGO OF28639\$1,202.50WELE 0-000-2012-000Labor Legal Pees\$1,202.50PURCE 0-000-2013-000Legal/Consulting Fees\$1,040.00Kolster, KennethWELLS FARGO OF286409799AccountDescriptionPURCE 0-000-2014-000Education/Training\$400.02Kolster, KennethWELLS FARGO OF28641142241Various supplies\$2,755.24TypeAccountDescriptionPURCE 0-000-2127-000Medical Supplies\$95.04Pype AccountDescription\$95.04Pype AccountDescriptionPype AccountDescription

Page: 5 User ID: kmedeiros

Vendor ID	Vendor Name Che	ckbook ID Check Number		Check Date	
	Invoice Number	Original V	Voucher Amount	;	
37407	91178 IT servic Type Account FURCH 0-000-2122-001	Description	\$65.00	Debit \$65.00	
P125 37408	Placer County Water Agency Monthly 37408 Monthly 3 Type Account FURCH 0-000-2041-028	billing, Sta18 Description	\$43.63	4/18/2024 Debit \$43.63	\$441.85 Credit \$0.00
37409	37409 Monthly J Type Account FURCH 0-000-2041-028	billing, Stal8 Description Water - Station #28	\$77.72	Debit \$77.72	Credit \$0.00
37410	37410 Monthly	billing, Sta18 Description Water - Station #28	\$43.63	Debit \$43.63	Credit \$0.00
37411	37411 Monthly	billing, Sta 19 Description Water - Station #19	\$205.97	Debit \$205.97	Credit \$0.00
37412	37412 Monthly	billing, Sta 20 Description Water - Station #20	\$70.90	Debit \$70.90	Credit \$0.00
Q004 37413	Quill Corporation Toner, po 37899007 Toner, po Type Account PURCH 0-000-2129-000	WELLS FARGO OP 28646 ens Description Office Supplies/Computer	\$373.28	4/18/2024 Debit \$373.28	\$586.44 Credit \$0.00
37414	37899050 Paper.c. Type Account PURCH 0-000-2129-000	lipboards, calc ribb Description Office Supplies/Computer	\$93.36	Debit \$93.36	Credit \$0.00
37415	37901106 Toner Type Account PURCH 0-000-2129-000	Description Office Supplies/Computer	\$119.80	Debit \$119.80	Credit \$0.00
R129 37416	Recology Auburn Placer M 73257073 Monthly D Type Account PURCH 0-000-2026-000	WELLS FARGO OP 28647 billing, Sta 15 Description Garbage	\$22.65	4/18/2024 Debit \$22.65	\$991.70 Credit \$0.00
37417	73253619 Monthly Month	billing, Sta 16 Description Garbage	\$37.75	Debit \$37.75	Credit \$0.00
37418	73252264 Monthly Month	billing, Sta 17 Description Garbage	\$616.38	Debit \$616.38	Credit 13

/endor ID	Vendor Name		heck Number	Check Date	Check Amount
Voucher Number	Invoice Number		Original Voucher Amount		
37419	Type Account	Monthly billing, Stal8 Description 000 Garbage	\$277.17	Debit \$277.17	Credit \$0.00
37420	Type Account	Monthly billing, Sta 20 Description 000 Garbage	\$37.75	Debit \$37.75	Credit \$0.00
5286 37421	INV01450897	WELLS FARGO OP Driver monitoring Description 000 Memberships/	\$106.23	4/18/2024 Debit	\$106.23 Credit
	PURCH 0-000-2030-	000 Memberships/	Subscriptions	\$106.23	\$0.00
F117 37422	TIFCO INDUSTRIES 71965116	WELLS FARGO OP Hardware and supplies Description	28649 \$128.06	4/18/2024 Debit	\$128.06 Credit
	PURCH 0-000-2222-	000 Automotive R	epairs/Supplies	\$128.06	\$0.00
N121 37426	WITTMAN ENTERPRISES, L 2403046	LC WELLS FARGO OP March services	28650 \$4,459.32	4/18/2024	\$4,459.32
	Type Account PURCH 0-000-2025-	Description 000 Ambulance Bi		Debit \$4,459.32	Credit \$0.00
3101 37440	Backflow Technologies, 24-26417	Inc. WELLS FARGO OP Backflow test and repair		5/1/2024	\$309.00
	Type Account PURCH 0-000-2225-	Description 006 4650 East Ro	seville Parkway	Debit \$309.00	Credit \$0.00
3147 37441	BART INDUSTRIES 6091-580541	WELLS FARGO OP Fuel filters	28652	5/1/2024	\$71.47
	Type Account	Description	Hi-Tech Type One Engin	Debit \$71.47	Credit \$0.00
C115 37442	CAPITAL CLUTCH & BRAKE 1820284	WELLS FARGO OP Brake chamber	28653 \$346.64	5/1/2024	\$373.16
	Type Account PURCH 0-000-2222-			Debit \$346.64	Credit \$0.00
37443	1820331 Type Account	Air brake tubing Description	\$26.52	Debit	Credit
		829 2022 Pierce	Freightlines	\$26.52	\$0.00
C156 37444	Capital Public Finance 2024-278	Group, WELLS FARGO OP Survey & CFD consulting		5/1/2024	\$4,730.00
	Type Account PURCH 0-000-2043-	Description 000 Legal/Consul	ting Fees	Debit \$4,730.00	Credit \$0.00
C233 37446	CUMMINS Pacific, LLC 07-84736	WELLS FARGO OP Insite software	28655	5/1/2024	\$770.00
J / 110	Type Account	Description	¥,70.00	Debit	1 4 edit

System: 5/1/2024 11:08:06 AM User Date: 5/1/2024

South Placer Fire District CHECK DISTRIBUTION REPORT Payables Management

Page: 7 User ID: kmedeiros

	Vendor Name		Check Number		
Voucher Number	Invoice Number		Original Voucher Amou	int	
	PURCH 0-000-2222-		e Repairs/Supplies	\$770.00	\$0.00
2267 37445		tions WELLS FARGO OF Internet, monthly bill Descriptic	ling \$742.65	5/1/2024 Debit	\$742.65 Credit
		001 6900 Eure		\$742.65	\$0.00
D101 37447	DAWSON OIL 714726	Fuel, Sta 19	\$1,191.46	5/1/2024	\$7,555.54
	Type Account PURCH 0-000-2124-	Description 003 Station 19	on 9 Fuel	Debit \$1,191.46	Credit \$0.00
37448	714727 Type Account	Fuel, Sta 17 Descriptic	\$2,567.95	Debit	Credit
	PURCH 0-000-2124-	Descriptic 001 Station 1	17 Fuel	\$2,567.95	\$0.00
37449	Type Account	Fuel, Sta 17 Descriptic	\$2,564.29	Debit	Credit
	PURCH 0-000-2124-	001 Station 1	17 Fuel	\$2,564.29	\$0.00
37450	715389 Type Account PURCH 0-000-2124-	Fuel, Sta 19 Descriptic 003 Station 19	\$1,231.84 On 9 Fuel	Debit \$1,231.84	Credit \$0.00
D161 37451	2024-101308	WELLS FARGO OF Air pollution permit,	Sta 17 \$1,292.39	5/1/2024	\$2,584.78
	Type Account PURCH 0-000-2225-			Debit \$1,292.39	Credit \$0.00
37452	2024-101309 Type Account	Air pollution permit, Descriptic	Sta 16 \$1,292.39	Debit	Credit
	PURCH 0-000-2225-		e Ranch Road	\$1,292.39	\$0.00
E138 37453	Echelon Front, LLC 7114	WELLS FARGO OF Leadership workshop	\$10,000.00	5/1/2024	\$10,000.00
	Type Account PURCH 0-000-2039-	Descriptic 000 Business/C		Debit \$10,000.00	Credit \$0.00
F101 37454	FAIRA MD 2024-24	WELLS FARGO OF Insurance deductibles	28660 \$11,250.50	5/1/2024	\$11,250.50
	Type Account PURCH 0-000-2028-	Descriptio 000 Insurance		Debit \$11,250.50	Credit \$0.00
F109 37455	FOLSOM LAKE FORD 775119	WELLS FARGO OF Windshield washer rese		5/1/2024	\$174.85
	Type Account PURCH 0-000-2222-	Descriptio 023 2020 Ford	on Expedition Max	Debit \$174.85	Credit \$0.00
G110 37456	GRAINGER, W.W. 9081049745	WELLS FARGO OF Electrical switches	? 28662 \$50.41	5/1/2024	\$50.41
,	Type Account	Descriptio		Debit	15 edit

System: 5/1/2024 11:08:06 AM User Date: 5/1/2024

South Placer Fire District CHECK DISTRIBUTION REPORT Payables Management

Page: 8 User ID: kmedeiros

/endor ID		e 			er 		Check Amount
Voucher Number					nal Voucher Amount		
	PURCH	0-000-2222-102	1945 E	Ford Parade Truc	k (LFPD)	\$50.41	\$0.00
141 37457	Kolster, K 37457	enneth Haz	WELLS FARG	GO OP 28663	\$158.43	5/1/2024	\$158.43
0,10,	Туре	Account 0-000-2040-000	Mat class exper Descri Educat	iption tion/Training	+100.10	Debit \$158.43	Credit \$0.00
	LIFE ASSIS 1428149	T Mec	WELLS FARG	GO OP 28664	\$1,396.48	5/1/2024	\$2,098.49
		Account 0-000-2127-000	Descri Medica			Debit \$1,396.48	Credit \$0.00
37459		Mec Account			\$144.79	Debit	Credit
		0-000-2127-000				\$144.79	\$0.00
37461	Туре	Car Account 0-000-2127-000	Descri	iption	\$111.54	Debit \$111.54	Credit \$0.00
37462		Mec		ii buppiico	\$445.68	¥111.01	40.00
57402	Туре	Account 0-000-2127-000	Descri	iption al Supplies	\$443.00	Debit \$445.68	Credit \$0.00
226 37463		SIGN ASSOC IT			\$682.50	5/1/2024	\$1,583.58
	Туре		Descri	iption		Debit \$682.50	Credit \$0.00
37464	91402 Type	Mor Account		ions iption	\$901.08	Debit	Credit
	PURCH	0-000-2056-000		are Subscription	S	\$901.08	\$0.00
111 37465	PG & E 37465		thly billing	GO OP 28666	\$2,517.53	5/1/2024	\$2,517.53
	Type PURCH PURCH	Account 0-000-2027-001 0-000-2027-003	6900 E	iption Eureka Road Auburn Folsom Ro	ad	Debit \$673.83 \$1,186.99	Credit \$0.00 \$0.00
	PURCH PURCH	0-000-2027-005 0-000-2027-006	4650 E	Auburn Folsom Ro East Rsvl. Parkw on 16 5300 Olive	ay	\$0.00 \$71.92 \$415.20	\$44.66 \$0.00 \$0.00
	PURCH PURCH PURCH	0-000-2027-016 0-000-2027-028 0-000-2027-029	Static Static Static	on 28	Railcii Road	\$415.30 \$196.01 \$18.14	\$0.00 \$0.00 \$0.00
2118 37466	PLACER CO. 37466	DEPT. OF PUBLIC FY	WKS WELLS FARG		\$5,589.73	5/1/2024	\$5,589.73
	Туре	Account 0-000-2035-000	Descri Sewer			Debit \$5,589.73	Credit \$0.00
227 37467	Placer Doo 37467	rs & Gates	WELLS FARG		\$505 00	5/1/2024	\$505.00
5/40/	37467 Type	Account	l-uo door repai. Descri		\$505.00	Debit	16 edit

System: 5/1/2024 11:08:06 AM User Date: 5/1/2024

South Placer Fire District CHECK DISTRIBUTION REPORT Payables Management

	Vendor Name		Checkbook ID			Check Date	Check Amount
Voucher Number					l Voucher Amount		
	PURCH	0-000-2225-005	3505 Aubi	urn Folsom Road		\$505.00	\$0.00
R115 37468	RIVERVIEW 3 318355		WELLS FARGO (p test	DP 28669	\$655.20	5/1/2024	\$655.20
57400	Type	Account	Descript:	ion	ŶŬĴĴ.2Ŭ	Debit	Credit
		0-000-2222-828	-	rece Engine 18		\$655.20	\$0.00
T150	T-Mobile		WELLS FARGO (DP 28670		5/1/2024	\$1,013.42
37469	37469	Mon	thly billing		\$1,013.42		
	Туре	Account	Descript	ion		Debit	Credit
	PURCH	0-000-2037-000	Telephone	3		\$1,013.42	\$0.00
U109	US Bank Co:		yst WELLS FARGO (5/1/2024	\$6,922.94
37470	37470	Mar	ch stmt - 2nd payr		\$881.35		
	Туре	Account	Descript	ion		Debit	Credit
	PURCH	0-000-2037-001	6900 Eure			\$130.16	\$0.00
	PURCH	0-000-2037-003		urn Folsom Road		\$155.92	\$0.00
	PURCH	0-000-2037-005		urn Folsom Road		\$136.94	\$0.00
	PURCH	0-000-2037-006		t Rsvl. Parkway		\$108.81	\$0.00
	PURCH	0-000-2037-016		16 Olive Ranch		\$164.53	\$0.00
	PURCH	0-000-2037-028	Station 2			\$137.90	\$0.00
	PURCH PURCH	0-000-2056-000 0-000-4465-029	Software Vehicle 1	Subscriptions IT		\$13.72 \$33.37	\$0.00 \$0.00
37471	37471	Anr	il statement		\$6,041.59		
5/1/1	Type	Account	Descript:		90,041.JJ	Debit	Credit
	PURCH	0-000-2040-000		n/Training		\$1,600.00	\$0.00
	PURCH	0-000-2045-000			s/Background	\$77.95	\$0.00
	PURCH	0-000-2053-000		nk-Incident Sup		\$27.75	\$0.00
	PURCH	0-000-2056-000		Subscriptions	P1100	\$39.98	\$0.00
	PURCH	0-000-2225-001	6900 Eure	-		\$908.41	\$0.00
	PURCH	0-000-2225-003		urn Folsom Road		\$2,654.59	\$0.00
	PURCH	0-000-2225-005	3505 Aubi	urn Folsom Road		\$487.32	\$0.00
	PURCH	0-000-2225-028	5840 Hor:	seshoe Bar Rd		\$245.59	\$0.00
X001	Xerox Fina	ncial Services	WELLS FARGO (OP 28672		5/1/2024	\$2,550.99
37472	5687205	Doc	uWare & copier		\$2,550.99		
	Туре	Account	Descript:	ion		Debit	Credit
	PURCH	0-000-2056-000	Software	Subscriptions		\$2,550.99	\$0.00

SOUTH PLACER FIRE DISTRICT INTEROFFICE MEMORANDUM

BOARD OF DIRECTORS
CHIEF MARK DUERR
BOARD MEETING AGENDA STAFF RECOMMENDATIONS
WEDNESDAY, MAY 8 TH , 2024
BOARD SECRETARY KATHY MEDEIROS

Agenda Item: District Master Plan

Action Requested: Staff recommends further discussion and adoption of the Master Plan.

Background: Over a year ago, South Placer Fire District partnered with LAFCO to assess district performance. The District provided information and raw data to the consultant, AP Triton, including response data from the Dispatch Center and the District, financials, facility and apparatus status and replacement plans, and staff interviews. The District and the community members were also interviewed, and a document called the Master Plan was created.

The Master Plan, a valuable resource, offers a comprehensive understanding of the current situation, anticipates community growth, and provides resource and infrastructure planning. It is a policy-making tool that analyzes response performance and develops response time objectives. It also assists with resource deployment, providing findings and recommendations for improving the District. The Master Plan combines a community risk assessment and Standards of Cover, identifying the District's strengths and weaknesses and offering short, medium, and long-term goals to address issues uncovered during the evaluation.

Staff recommends that the Board discuss and adopt the Master Plan as a tool for future planning and the foundation for the impending strategic plan.

Impact: Organizational Change/Informational

Attachments: The Master Plan is available on the District website.

Mark Duerr Fire Chief South Placer Fire District

SOUTH PLACER FIRE DISTRICT INTEROFFICE MEMORANDUM

TO:	BOARD OF DIRECTORS
FROM:	FIRE CHIEF MARK DUERR
SUBJECT:	BOARD MEETING AGENDA STAFF RECOMMENDATIONS
DATE:	WEDNESDAY, MAY 8 TH , 2024
CC:	BOARD SECRETARY KATHY MEDEIROS
DATE:	WEDNESDAY, MAY 8 TH , 2024

Agenda Item: <u>Resolution of Intention to Continue Assessments for Fiscal Year 2024-</u> 2025

Action Requested: Staff recommends discussion and adoption of Resolution No. 08-2023/24 Preliminarily Approving Engineer's Report and Providing the Notice of Hearing for the South Placer Fire Protection District, Fire Protection and Emergency Response Services Assessment.

Background: In 2008, property owners in the former Loomis Fire District approved a Benefit Assessment by 68.76% of the weighted ballots. Each year, an engineer's report is prepared, and the assessment is adjusted by the change in the cost price index (CPI) so that it does not exceed 4%. This year, the CPI adjustment is 2.6245% plus an additional 1.1268% banked from previous years, allowed under the terms of the assessment, for a total of 3.7513% for FY 2024/25. This equates to an increase of \$9.78 per single-family equivalent benefit unit. Resolution No. 08-2023/24 preliminarily approves the Engineer's Report and the CPI adjustment and sets a public hearing date for final approval at the June Board meeting. Staff recommends approval.

Impact: The proposed assessment rate for fiscal year 2024/25 is \$270.28 per singlefamily equivalent unit, generating an estimated \$1,194,097 in revenue for the Fire District. The assessment accounts for approximately 50% of the Fire District's total revenue to support operations within the Loomis Emergency Response Services Assessment District.

Attachments: Resolution No. 08-2023/24 and Engineer's Report

Mark Duerr Fire Chief South Placer Fire District

RESOLUTION NO. 08-2023-2024

A RESOLUTION OF THE BOARD OF DIRECTORS OF THE SOUTH PLACER FIRE PROTECTION DISTRICT

A RESOLUTION OF INTENTION TO CONTINUE ASSESSMENTS FOR THE FISCAL YEAR 2024-25, PRELIMINARILY APPROVING ENGINEER'S REPORT, AND PROVIDING FOR NOTICE OF HEARING FOR THE SOUTH PLACER FIRE PROTECTION DISTRICT, FIRE PROTECTION, AND EMERGENCY RESPONSE SERVICES ASSESSMENT

WHEREAS, the former Loomis Fire Protection District (the "former District") was established in 1930 as a Volunteer Fire Department; and

WHEREAS, in June 2017 the former District completed the necessary steps in order to merge with South Placer Fire Protection District to form the new South Placer Fire Protection District as a merger of both former Fire Districts (the "Consolidated District"); and

WHEREAS, an assessment for fire protection and emergency response services within the former District has been given the distinctive designation of the "Fire Protection and Emergency Response Services Assessment" ("Assessment District") and is primarily described as encompassing the former District boundaries; and

WHEREAS, the Consolidated District is authorized, pursuant to California Government Code Section sections 50078—50078.20 for all the areas within the boundaries of the Assessment District, to levy assessments for fire suppression services; and

WHEREAS, Proposition 218 was adopted on November 6, 1996, adding Articles XIIIC and XIIID to the California Constitution; and

WHEREAS, Articles XIIIC and XIIID of the California Constitution and implementing statutes impose certain procedural and substantive requirements relating to assessments (as defined); and

WHEREAS, the first Engineer's Report for Fiscal Year 2008-09 described how the Assessment District would be established, determined the uses of the assessment funds, established the methodology by which the assessments would be applied to properties in the Assessment District, established that the assessment is subject to an annual adjustment tied to the annual change in the Consumer Price Index for the San Francisco Bay Area, and stated that the assessment would continue year-to-year until terminated by the former Loomis Fire Protection District Board of Directors (now by the Consolidated District Board of Directors) (the "Board"); and

WHEREAS, although the methodology by which the assessments are applied to properties in the Assessment District does not change from year to year, a new Engineer's Report is prepared each year in order to establish the CPI adjustment for that year; the new maximum authorized assessment rate for that year; the budget for that year; and the amount to be charged to each parcel in the Assessment District that year, subject to that year's assessment rate and any changes in the attributes of the properties in the Assessment District, including but not limited to use changes, parcel subdivisions, and/or parcel consolidations; and

WHEREAS, the Assessment District was authorized by an assessment ballot proceeding conducted in 2008 and approved by 68.76% of the weighted ballots returned by property owners, and such

assessments were levied in the fiscal year 2008-09 by the Board of Directors of the former Loomis Fire Protection District by Resolution No. 1-2008 passed on January 3, 2008; and

NOW, THEREFORE, BE IT RESOLVED by the Board of Directors of the South Placer Fire Protection District that:

SECTION 1. SCI Consulting Group, the Engineer of Work, has prepared an engineer's report in accordance with Article XIIID of the California Constitution. The Report has been made, filed with the secretary of the board and duly considered by the Board and is hereby deemed sufficient and preliminarily approved. The Report shall stand as the Engineer's Report for all subsequent proceedings under and pursuant to the foregoing resolution.

SECTION 2. It is the intention of this Board to continue and to collect assessments for the Fire Protection and Emergency Response Services Assessment for fiscal year 2024-25. Within the Assessment District, the proposed projects and services are generally described as including, but not limited to, obtaining, furnishing, operating, and maintaining fire suppression, protection and emergency services equipment and apparatus; payment of salaries, benefits and other compensation to fire fighting and fire prevention personnel; training and administration of paid and personnel performing said fire suppression, protection and emergency services; community fire prevention education and fire inspection. (the "Services").

SECTION 3. The estimated fiscal year 2024-25 cost of providing the Services is \$1,194,097. This cost results in a proposed assessment rate of TWO HUNDRED SEVENTY DOLLARS AND TWENTY-EIGHT CENTS (\$270.28) per single-family equivalent benefit unit for the fiscal year 2024-25. The Assessments include a provision for an annual increase equal to the change in the San Francisco Bay Area Consumer Price Index ("CPI"), not to exceed 4% (four percent) per year without a further vote or balloting process. Any change in the CPI in excess of 4% shall be cumulatively reserved as the "Unused CPI" and shall be used to increase the maximum authorized assessment rate in years in which the CPI is less than 4%. The change in the CPI in 2023 was 2.62% and the Unused CPI carried forward from the previous fiscal year is 1.13%. Therefore, the maximum authorized assessment rate for fiscal year 2024-25 is increased to 3.75% which equates to \$270.28 per single-family equivalent benefit unit. The assessment rate proposed to be levied for the fiscal year 2024-25 is \$270.28, which is the same as the maximum authorized rate.

SECTION 4. Notice is hereby given that on June 12, 2024, at the hour of seven (7:00) p.m. at the Fire Station, located at 6900 Eureka Rd, Granite Bay, the Board will hold a public hearing to consider the ordering of the Services and the levy of the assessments for fiscal year 2024-25.

SECTION 5. The secretary of the board shall cause a notice of the hearing to be given by publishing a notice, at least ten (10) days prior to the date of the hearing above specified, in a newspaper circulated in the District.

PASSED and ADOPTED by the Board of Directors of the South Placer Fire Protection District at a regular meeting thereof held on May 8, 2024.

AYES: NOES: ABSTAIN: ABSENT:

> Tracy Randall, President, Board of Directors South Placer Fire Protection District

ATTEST:

Katherine Medeiros, Secretary, Board of Directors, South Placer Fire Protection District

Fiscal Year 2024-25

ENGINEER'S REPORT

South Placer Fire Protection District

Fire Protection and Emergency Response Services (Former Loomis Fire Protection District)

April 2024 Preliminary Report

Engineer of Work:



Public Finance Consulting Services

4745 Mangels Boulevard Fairfield, California 94534 707.430.4300 www.sci-cg.com 23 (This page intentionally left blank)

South Placer Fire Protection District

Board of Directors

Tracy Randall, Board President Chris Gibson, Board Vice President Ken Musso, Clerk Dan Bajtos, Director Gary Grenfell, Director Mike Johnson, Director Terry Ryland, Director

South Placer Fire Chief

Mark Duerr, Fire Chief

Secretary of the Board

Katherine Medeiros

Engineer of Work

SCI Consulting Group Edric Kwan, P.E.



Table of Contents

South Placer Fire Protection Districti	i
Introduction1	
Legal Analysis	,
Assessment Process	
Description of Services	;
Cost and Budget7	,
Method of Apportionment	3
Method of Apportionment	3
Discussion of Benefit	3
Benefit Factors)
Benefit Finding11	L
General Versus Special Benefit11	L
Calculating General Benefit12)
Benefit Finding15	5
Zones of Benefit	;
Assessment Apportionment	5
Method of Assessment	7
An Example of Benefit Calculation19)
Assessment	;
Assessment Diagram 27	,
Appendices)
Appendix A – Assessment Roll, Fiscal Year 2024-2529)
End Notes)



List of Tables

Table 1 - Cost and Budget	7
Table 2 – Fire Risk Factors	18
Table 3 – Structure Value Factors	19
Table 4 – Benefit Summary per Property Type	21
Table 5 – Summary Cost Estimate	25



Introduction

In June 2017, Loomis Fire Protection District (the "former District") completed the necessary steps, as directed by the Placer County Local Agency Formation Commission (PCLAFCO), in order to merge with South Placer Fire Protection District (the "Consolidated District"). The former District was formed in 1930 as a volunteer department. In 1984, the former District hired the first paid firefighter. The former District is located in the rural foothills of Placer County along Interstate 80, and its service area encompasses approximately 18 square miles. The former District includes most of the Town of Loomis as well as some unincorporated areas. The former District also provides service along Interstate 80 and the main line for Amtrak and the Union Pacific Railroad, a major tourist transportation corridor.

The Consolidated District maintains and operates six fire stations, and currently has 57 full-time employees and 1 volunteer. In addition to providing fire suppression, fire prevention, emergency response, emergency services, technical rescue, and advanced life support services the Consolidated District also provides basic hazardous materials response, emergency vehicle maintenance, and other services relating to the protection of lives and property. The Consolidated District is governed by a seven-member Board of Directors that are elected by divisions: three Directors from the boundaries of the former District and four Directors elected from the original Boundaries of the South Placer Fire District. The Directors serve staggered four-year terms.

The former District's operations and services are funded from several sources: a fraction of ad valorem property taxes, special taxes, and the Loomis Fire Protection and Emergency Response Services Assessment (the "Assessment District").

This Engineer's Report (the "Report") was prepared to:

- Describe the fire suppression, safety, and emergency response services and equipment that would be funded by the assessments (the "Services");
- Establish a budget for the Services that would be funded by the proposed 2024-25 assessments;
- Determine the benefits received from the Services by property within the Assessment District; and
- Determine and assign a method of assessment apportionment to lots and parcels within the Assessment District.

This Report and the proposed assessments have been made pursuant to the California Government Code Section 50078 et seq. (the "Code") and Article XIIID of the California Constitution (the "Article").



The Assessment District is narrowly drawn to include only properties that will benefit from the additional fire protection services that are provided by the assessment funds. The Assessment Diagram included in this report shows the boundaries of the Assessment District.

Legal Analysis

Proposition 218

This assessment is formed consistent with Proposition 218, The Right to Vote on Taxes Act, which was approved by the voters of California on November 6, 1996 and is now Article XIIIC and XIIID of the California Constitution. Proposition 218 provides for benefit assessments to be levied to fund the cost of providing services, improvements, as well as maintenance and operation expenses to a public improvement which benefits the assessed property.

Proposition 218 describes a number of important requirements, including a property-owner balloting, for the formation and continuation of assessments, and these requirements are satisfied by the process used to establish this assessment.

Silicon Valley Taxpayers Association, Inc. v Santa Clara County Open Space Authority

In July of 2008, the California Supreme Court issued its ruling on the Silicon Valley Taxpayers Association, Inc. v. Santa Clara County Open Space Authority ("SVTA vs. SCCOSA"). This ruling is the most significant legal document in further legally clarifying Proposition 218. Several of the most important elements of the ruling included further emphasis that:

- Benefit assessments are for special, not general benefit
- The services and/or improvements funded by assessments must be clearly defined
- Special benefits are directly received by and provide a direct advantage to property in the Assessment District

This Engineer's Report is consistent with the SVTA vs. SCCOSA decision and with the requirements of Article XIIIC and XIIID of the California Constitution because the Services to be funded are clearly defined; the Services are available to all benefiting property in the Assessment District, the benefiting property in the Assessment District will directly and tangibly benefit from improved protection from fire damage, increased safety of property and other special benefits and such special benefits provide a direct advantage to property in the Assessment District that is not enjoyed by the public at large or other property. There have been a number of clarifications made to the analysis, findings, and supporting text in this Report to ensure that this consistency is well communicated.



Dahms v. Downtown Pomona Property

On June 8, 2009, the 4th Court of Appeal amended its original opinion upholding a benefit assessment for property in the downtown area of the City of Pomona. On July 22, 2009, the California Supreme Court denied review. On this date, Dahms became good law and binding precedent for assessments. In Dahms, the court upheld an assessment that was 100% special benefit (i.e. 0% general benefit) on the rationale that the services and improvements funded by the assessments were directly provided to property in the assessment district. The Court also upheld discounts and exemptions from the assessment for certain properties.

Bonander v. Town of Tiburon

On December 31, 2009, the 1st District Court of Appeal overturned a benefit assessment approved by property owners to pay for placing overhead utility lines underground in an area of the Town of Tiburon. The Court invalidated the assessments on the grounds that the assessments had been apportioned to assessed property based in part on relative costs within sub-areas of the assessment district instead of proportional special benefits.

Beutz v. County of Riverside

On May 26, 2010, the 4th District Court of Appeal issued a decision on the Steven Beutz v. County of Riverside ("Beutz") appeal. This decision overturned an assessment for park maintenance in Wildomar, California, primarily because the general benefits associated with improvements and services were not explicitly calculated, quantified, and separated from the special benefits.

Golden Hill Neighborhood Association v. City of San Diego

On September 22, 2011, the San Diego Court of Appeal issued a decision on the Golden Hill Neighborhood Association v. City of San Diego appeal. This decision overturned an assessment for street and landscaping maintenance in the Greater Golden Hill neighborhood of San Diego, California. The court described two primary reasons for its decision. First, like in Beutz, the court found the general benefits associated with services were not explicitly calculated, quantified, and separated from the special benefits. Second, the court found that the City had failed to record the basis for the assessment on its own parcels.

Compliance with Current Law

This Engineer's Report is consistent with the requirements of Article XIIIC and XIIID of the California Constitution and with the SVTA decision because the Services to be funded are clearly defined; the Services are available to and will be directly provided to all benefiting property in the Assessment District; and the Services provide a direct advantage to property in the Assessment District that would not be received in absence of the Assessments.



This Engineer's Report is consistent with Dahms because, similar to the Downtown Pomona assessment validated in Dahms, the Services will be directly provided to properties in the Assessment District. Moreover, while Dahms could be used as the basis for a finding of 0% general benefits, this Engineer's Report establishes a more conservative measure of general benefits.

The Engineer's Report is consistent with Bonander because the Assessments have been apportioned based on the overall cost of the Services and proportional special benefit to each property. Finally, the Assessments are consistent with Beutz and Greater Golden Hill because the general benefits have been explicitly calculated and quantified and excluded from the Assessments.

Assessment Process

In Fiscal Year 2008-09, the former Loomis Fire Protection District Board of Directors (the "former Board") by Resolution No. 11-2007 passed on November 7, 2007, called for an assessment ballot proceeding and public hearing on the proposed establishment of a Fire Protection and Emergency Response Services Assessment District. The new assessment was proposed because former District costs significantly exceeded revenues, and the former District could no longer afford to provide the levels of fire protection service desired by the Loomis community.

On November 19, 2007, a notice of assessment and assessment ballot was mailed to property owners within the proposed Assessment District boundaries. Such notice included a description of the Services to be funded by the proposed assessments, a proposed assessment amount for each parcel owned, and an explanation of the method of voting on the assessments. Each notice also included a postage prepaid ballot on which the property owner could mark his or her approval or disapproval of the proposed assessments as well as affix his or her signature.

After the ballots were mailed to property owners in the Assessment District, the required minimum 45 day time period was provided for the return of the assessment ballots. Following this 45 day time period, a public hearing was held on January 3, 2008 for the purpose of allowing public testimony regarding the proposed assessments. At the public hearing the public had the opportunity to speak on the issue.

With the passage of Proposition 218 on November 6, 1996, The Right to Vote on Taxes Act, now Article XIIIC and XIIID of the California Constitution, the proposed assessments could be levied for Fiscal Year 2008-09, and to continue to levy them in future years, only if the ballots submitted in favor of the assessments were greater than the ballots submitted in opposition to the assessments. (Each ballot is weighted by the amount of proposed assessment for the property that it represents).



After the conclusion of the public input portion of the Public Hearing, all valid received ballots were tabulated by Judge Garbolino and it was determined that the assessment ballots submitted in opposition to the proposed assessments did not exceed the assessment ballots submitted in favor of the assessments (weighted by the proportional financial obligation of the property for which ballots are submitted). Of the ballots received, 68.76% were in support of the proposed assessments.

As a result, the Board gained the authority to approve the levy of the assessments for Fiscal Year 2008-09 and to continue to levy them in future years. The Board took action, by Resolution No. 1-2008 passed on January 3, 2008, to approve the first year levy of the assessments for Fiscal Year 2008-09.

The authority granted by the ballot proceeding was for a maximum assessment rate of \$173.80 per single family home, increased each subsequent year by the San Francisco Bay Area Consumer Price Index (CPI) not to exceed 4% per year. In the event that the annual change in the CPI exceeds 4%, any percentage change in excess of 4% can be cumulatively reserved and can be added to the annual change in the CPI for years in which the CPI change is less than 4%.

In each subsequent year for which the assessments will be levied, the Board must preliminarily approve at a public meeting a budget for the upcoming fiscal year's costs and services, an updated annual Engineer's Report, and an updated assessment roll listing all parcels and their proposed assessments for the upcoming fiscal year. At this meeting, the Board will also call for the publication in a local newspaper of a legal notice of the intent to continue the assessments for the next fiscal year and set the date for the noticed public hearing. At the annual public hearing, members of the public can provide input to the Board prior to the Board's decision on continuing the services and assessments for the next fiscal year.

If the assessments are so confirmed and approved, the levies would be submitted to the Placer County Auditor/Controller for inclusion on the property tax roll for Fiscal Year 2024-25. The levy and collection of the assessments would continue year-to-year until terminated by the Authority Board of Directors.

The fiscal year 2024-25 assessment budget includes outlays for supplies, firefighter salaries, and other fire suppression and protection programs. If the Board approves this Engineer's Report for fiscal year 2024-25 and the continuation of the assessments by Resolution, a notice of assessment levies must be published in a local paper at least 10 days prior to the date of the public hearing. Following the minimum 10-day time period after publishing the notice, a public hearing will be held for the purpose of allowing public testimony about the proposed continuation of the assessments for the Fiscal Year 2023-24.

The public hearing is currently scheduled for June 12, 2024. At this hearing, the Board would consider approval of a resolution confirming the assessments for the Fiscal Year 2024-25. If so confirmed and approved, the assessments would be submitted to the Placer County Auditor/Controller for inclusion on the property tax rolls for Fiscal Year 2024-25.



Description of Services

The Consolidated District provides a range of fire suppression protection, prevention, and educational services to its residents. The Services proposed to be undertaken by the Consolidated District and the cost thereof paid from the continuation of the annual assessment provide special benefit to Assessor Parcels within the Assessment District as defined in the Method of Assessment herein.

Following is a description of the Services that are provided for the benefit of property in the Assessment District. As previously discussed, due to inadequate funding peaking in 2007, the baseline level of service was diminishing and would have diminished further had this assessment not been instituted. With the passage of this assessment, the services were enhanced significantly, and current level of service is equal to, and above the level of service prior to the funding inadequacies in 2007. The formula below describes the relationship between the final level of improvements, the baseline level of service had the assessment not been instituted, and the enhanced level of improvements funded by the assessment.

Final Level of Service	=	Baseline Level of Service	+	Enhanced Level of Service	

In addition to the definitions provided by the Code, the Services to be funded by the Assessment District are generally described as follows: obtaining, furnishing, operating, and maintaining fire suppression, protection and emergency fire-related services equipment and apparatus; payment of salaries, benefits and other compensation to fire fighting and fire prevention personnel; training and administration of volunteer personnel performing fire suppression, protection and emergency services; hazardous material response; disaster preparedness; community fire prevention education and fire inspection.

The Assessment District would also contribute to cover the general costs of administering the Consolidated District, its facilities and operations, as well as the salaries and benefits of firefighting personnel who provide fire suppression, protection, and emergency fire-related services to parcels, improvements or property in the Assessment District.



Cost and Budget

The following budget lists the proposed expenditures funded by the Assessment District in Fiscal Year 2024-25.

Table 1 - Cost and Budget

LOOMIS FIRE PROTECTION Improved Fire Protection and Emergency Estimate of Cost Fiscal Year 2024-25	Response Assessment	
		Total Budg
Beginning Fund Balance July 1, 2024		
Services Costs		
Staffing, Salaries and Benefits		\$2,244,73
Salaries, Wages, Payroll Taxes	\$1,213,299.00	
Fringe Benefits	\$1,031,436.00	
Service and Operations/Maintenance		\$300,08
Apparatus & Equipment	\$67,332.00	
Facilities Maintenance & Supplies	\$55,788.00	
Personal Safety Equipment	\$37,395.00	
Emergency Medical Supplies	\$18,875.00	
Operations	\$74,851.00	
Training	\$21,667.00	
Prevention & Public Education		
	\$24,175.00	ć 40 -
Capital Equipment/Fixed Assets/Reserve	64.4 500.00	\$40,7
Apparatus	\$14,500.00	
Major Equipment	\$12,500.00	
Facility	\$13,750.00	
Mitigation Fee Expenditures/Reserve		\$97,50
Facilities and Apparatus	\$97,500.00	
Totals for Servicing		\$2,683,06
Incidental Costs		
Allowance for Contingencies and Uncollectables	\$19,430	
Totals for Incidental Costs		\$19,43
Total Benefit of Services and Related Expenses		\$2,702,49
SFE Units		4418.
Benefit received per Single Family Equivalent Unit		\$611.7
Less:		
Beginning Fund Balance		
Emergency Medical Supplies paid from other sources		(\$18,8)
District Contribution for General Benefits		(\$68,97
District Contribution toward Special Benefits		(\$1,100,09
Transfers to (from) reserves		(\$320,45
Total Revenue from Other Sources ¹		(\$1,508,40
Net Cost of Fire Suppression and Protection Services		\$1,194,09
Total Fire Suppression and Protection Services Budget (Net Amount to be Assessed)		\$1,194,09
Dudget Allocation to Dranorty		
Budget Allocation to Property	Assessment	То
Budget Allocation to Property Total SFE Units	Assessment per SFE	To Assessme



Method of Apportionment

Method of Apportionment

This section includes an explanation of the special benefits to be derived from the Services, the criteria for the expenditure of assessment funds and the methodology used to apportion the total assessments to properties within the Assessment District.

The Assessment District area consists of all Assessor Parcels within the former Loomis Fire Protection District, including all parcels within the Town of Loomis and the former Loomis Fire Protection District of Placer County. The method used for apportioning the assessment is based upon the proportional special benefits from the Services to be derived by the properties in the assessment area over and above general benefits conferred on real property or to the public at large. Special benefit is calculated for each parcel in the Assessment District using the following process:

- 1. Identification of all benefit factors derived from the Improvements
- 2. Calculation of the proportion of these benefits that are general
- 3. Determination of the relative special benefit within different areas within the Assessment District
- 4. Determination of the relative special benefit per property type
- 5. Calculation of the specific assessment for each individual parcel based upon special vs. general benefit; location, property type, property characteristics, improvements on property and other supporting attributes

Discussion of Benefit

California Government Code Section 50078 et seq. allows agencies which provide fire suppression services, both the Town of Loomis and former Loomis Fire Protection District of Placer County, to levy assessments for fire suppression services. Section 50078 states the following:

"Any local agency which provides fire suppression services directly or by contract with the state or a local agency may, by ordinance or by resolution adopted after notice and hearing, determine and levy an assessment for fire suppression services pursuant to this article."

In addition, California Government Code Section 50078.1 defines the term "fire suppression" as follows:

"(c) "Fire suppression" includes firefighting and fire prevention, including, but not limited to, vegetation removal or management undertaken, in whole or in part, for the reduction of a fire hazard."



Therefore, the Services to be provided by the Assessment District fall within the scope of services that may be funded by assessments under the Code.

The assessments can only be levied based on the special benefit to property. This benefit is received by property over and above any general benefits. Moreover, such benefit is not based on any one property owner's specific use of the Services or a property owner's specific demographic status. With reference to the requirements for assessments, Section 50078.5 of the California Government Code states:

"(b) The benefit assessment shall be levied on a parcel, class of improvement to property, or use of property basis, or a combination thereof, within the boundaries of the local agency, zone, or area of benefit."

"The assessment may be levied against any parcel, improvement, or use of property to which such services may be made available whether or not the service is actually used."

Proposition 218, as codified in Article XIIID of the California Constitution, has confirmed that assessments must be based on the special benefit to property:

"No assessment shall be imposed on any parcel which exceeds the reasonable cost of the proportional special benefit conferred on that parcel."

Since assessments are levied on the basis of special benefit, they are not a tax and are not governed by Article XIIIA of the California Constitution.

The following section describes how and why the Services specially benefit properties. This benefit is particular and distinct from its effect on property in general or the public at large.

Benefit Factors

In order to allocate the assessments, the Engineer identified the types of special benefit arising from the Services that will be provided to property in the Assessment District. These benefit factors must confer a direct advantage to the assessed properties; otherwise they would be general benefit.

The following benefit categories have been established that represent the types of special benefit conferred to residential, commercial, industrial, institutional and other lots and parcels resulting from the improved fire protection and emergency response services that will be provided in the Assessment District. These categories of special benefit are derived from the statutes passed by the California Legislature and other studies, which describe the types of special benefit received by property from the Services by the Assessment District. These types of special benefit are summarized as follows:



Increased safety and protection of real property assets for all property owners within the Assessment District.

The Assessments will fund improved fire protection and emergency response services, and thereby can reduce significantly the risk of property damage associated with fires. Clearly, fire mitigation helps to protect and specifically benefits both improved properties and vacant properties in the Assessment District.

"Fire is the largest single cause of property loss in the United States. In the last decade, fires have caused direct losses of more than \$120 billion and countless billions more in related cost."1

"Over 140,000 wildfires occurred on average each year, burning a total of almost 14.5 million acres. And since 1990, over 900 homes have been destroyed each year by wildfires."2

"A reasonably disaster-resistant America will not be achieved until there is greater acknowledgment of the importance of the fire service and a willingness at all levels of government to adequately fund the needs and responsibilities of the fire service."3 "The strategies and techniques to address fire risks in structures are known. When implemented, these means have proven effective in the reduction of losses." 4 "Statistical data on insurance losses bears out the relationship between excellent fire protection...and low fire losses." 5

Protection of views, scenery and other resource values, for property in the Assessment District.

The Assessment District will provide funding for improved fire protection and emergency response services to protect public and private resources in the Assessment District. This benefits even those properties that are not directly damaged by fire by maintaining and improving the aesthetics and attractiveness of public and private resources in the community, as well as ensuring that such resources remain safe and well maintained.

"Smoke affects people...for example, in producing haze that degrades the visual quality of a sunny day...The other visual quality effect is that of the fire on the landscape. To many people, burned landscapes are not attractive and detract from the aesthetic values of an area."6 "A visually preferred landscape can be the natural outcome of fuels treatments."7

Enhanced utility and desirability of the properties in the Assessment District.

The Assessments will fund improved fire protection and emergency response services in the Assessment District. Such Services will enhance the utility and desirability of the properties in the assessment district.

"The quality of life of rural areas is affected by the quality of services produced and provided by local government...In addition, the quantity and quality of services produced and provided



have a direct effect on the competitiveness of an area, its ability to appeal to, and retain private enterprises in economically viable activities." 8

"A community committed to saving lives and property needs trained firefighters, proper equipment, and adequate supplies of water. Insurance companies consider it good public policy —and good business— to promote and encourage the efforts of individual communities to improve their fir-protection services." 9

Benefit Finding

In summary, real property located within the boundaries of the Assessment District distinctly and directly benefits from increased safety and protection of real property, increased protection of scenery and views, and enhanced utility of properties in the Assessment District. These are special benefits to property in much the same way that sewer and water facilities, sidewalks, and paved streets enhance the utility and desirability of property and make them more functional to use, safer, and easier to access.

General Versus Special Benefit

Article XIIIC of the California Constitution requires any local agency proposing to increase or impose a benefit assessment to "separate the general benefits from the special benefits conferred on a parcel." The rationale for separating special and general benefits is to ensure that property owners subject to the benefit assessment are not paying for general benefits. The assessment can fund special benefits but cannot fund general benefits. Accordingly, a separate estimate of the special and general benefit is given in this section.

In other words:



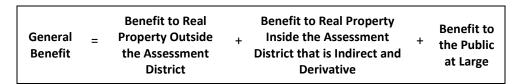
There is no widely-accepted or statutory formula for general benefit. General benefits are benefits from improvements or services that are not special in nature, are not "particular and distinct" and are not "over and above" benefits received by other properties. SVTA vs. SCCOSA provides some clarification by indicating that general benefits provide "an indirect, derivative advantage" and are not necessarily proximate to the improvements.

In this report, the general benefit is conservatively estimated and described, and then budgeted so that it is funded by sources other than the assessment.



The starting point for evaluating general and special benefits is the 2007 baseline level of service, had the assessment not been approved by the community. The assessment will fund Services "over and above" this general, baseline level and the general benefits estimated in this section are over and above the baseline.

A formula to estimate the general benefit is listed below:



Special benefit, on the other hand, is defined in the state constitution as "a particular and distinct benefit over and above general benefits conferred on real property located in the former District or to the public at large." The SVTA v. SCCOSA decision indicates that a special benefit is conferred to a property if it "receives a direct advantage from the improvement (e.g., proximity to a park)." In this assessment, as noted, the improved Services are available when needed to all properties in the Assessment District, so the overwhelming proportion of the benefits conferred to property is special, and are only minimally received by property outside the Assessment District or the public at large.

Proposition 218 twice uses the phrase "over and above" general benefits in describing special benefit. (Art. XIIID, sections 2(i) & 4(f).) Arguably, all of the Services being funded by the assessment would be a special benefit because the Services would particularly and distinctly benefit the properties in the Assessment District over and above the baseline benefits.

Nevertheless, arguably some of the Services would benefit the public at large and properties outside the Assessment District. In this report, the general benefit is conservatively estimated and described, and then budgeted so that it is funded by sources other than the assessment.

In the 2009 Dahms case, the court upheld an assessment that was 100% special benefit on the rationale that the services funded by the assessments were directly provided to property in the assessment district. Similar to the assessments in Pomona that were validated by Dahms, the Assessments described in this Engineer's Report fund fire suppression services directly provided to property in the assessment area. Moreover, every property within the Assessment District will receive the Services, when and if a fire occurs. Therefore, Dahms establishes a basis for minimal or zero general benefits from the Assessments. However, in this report, the general benefit is more conservatively estimated and described, and then budgeted so that it is funded by sources other than the Assessment.

Calculating General Benefit

This section provides a measure of the general benefits from the assessments.



Benefit to Property Outside the Assessment District

Properties within the Assessment District receive almost all of the special benefits from the Services because the Services will be provided solely in the Assessment District boundaries. (It should be noted that these Services may, at times, be used outside the Assessment District boundaries. However, this use is part of a mutual aid agreement and should be exactly offset by use of Services from other agencies within the Assessment District boundaries.) Properties proximate to, but outside of, the proposed boundaries of the Assessment District receive some benefit from the proposed Services due to some degree of indirectly reduced fire risk to their property. These parcels that are proximate to the boundaries of the Assessment District are estimated to receive less than 50% of the benefits relative to parcels within the Assessment District because they do not directly receive the improved fire protection resulting from the Services funded by the Assessments.

At the time the Assessment District was formed, there were approximately 214 of these "proximate" properties.

Criteria:

214 parcels outside the assessment district but proximate to the assessment District Boundaries 4,632 parcels in the Assessment District

50% relative benefit compared to property within the assessment district

Calculation:

General Benefit to property outside the Assessment district = 214/4,846*.5 = 2.21%

Although it can reasonably be argued that properties protected inside, but near the Assessment District boundaries are offset by similar fire protection provided outside, but near the Assessment District's boundaries, we use the more conservative approach of finding that 2.21% of the Services may be of general benefit to property outside the Assessment District.

Benefit to Property Inside the District that is Indirect and Derivative

The "indirect and derivative" benefit to property within the Assessment District is particularly difficult to calculate. A solid argument can be presented that all benefit within the Assessment District is special, because the Services are clearly "over and above" and "particular and distinct" when compared with the 2007 baseline level of Services, had the assessment district not passed.



In determining the proposed Assessment District area, the District has been careful to limit it to an area of parcels that will directly receive the benefit of the improved Services. All parcels will directly benefit from the use of the improved Services throughout the Assessment District in order to maintain the same improved level of fire suppression and protection throughout the area. Fire protection and suppression will be provided as needed throughout the area. The shared special benefit - reduced severity and number of fires - would be received on an equivalent basis by all parcels in the Assessment District. Furthermore, all parcels in the Assessment District would directly benefit from the ability to request service from the Consolidated District and to have a Consolidated District firefighter promptly respond directly to the parcel and address the owner's or resident's service need.

The SVTA vs. SCCOSA decision indicates that the fact that a benefit is conferred throughout the Assessment District area does not make the benefit general rather than special, so long as the Assessment District is narrowly drawn and limited to the parcels directly receiving shared special benefits from the service. This concept is particularly applicable in situations involving a landowner-approved assessment-funded extension of a local government service to benefit lands previously not receiving that particular service. The Consolidated District therefore concludes that, other than the small general benefit to properties outside the Assessment District (discussed above) and to the public at large (discussed below), all of the benefits of the Services to the parcels within the Assessment District are special benefits and it is not possible or appropriate to separate any general benefits from the benefits conferred on parcels in the Assessment District.

Benefit To The Public At Large

With the type and scope of Services to be provided to the Assessment District, it is very difficult to calculate and quantify the scope of the general benefit conferred on the public at large. Because the Services directly serve and benefit all of the property in the Assessment District, any general benefit conferred on the public at large would be small. Nevertheless, there would be some indirect general benefit to the public at large.

The public at large uses the public highways, streets and sidewalks, and when traveling in and through the Assessment District and they may benefit from the services without contributing to the assessment. Although the protection of this critical infrastructure is certainly a benefit to all the property within the former District, it is arguably "indirect and derivative" and possibly benefits people rather than property. A fair and appropriate measure of the general benefit to the public at large therefore is the amount of highway, street, and sidewalk area within the Assessment District relative to the overall land area. An analysis of maps of the Assessment District shows that approximately 3.7% of the land area in the Assessment District is covered by highways, streets, and sidewalks. This 3.7% therefore is a fair and appropriate measure of the general benefit to the public at large within the Assessment District.



Summary of General Benefits

Using a sum of the measures of general benefit for the public at large and land outside the Assessment Area, we find that approximately 6% of the benefits conferred by the proposed Fire Protection and Emergency Response Assessment may be general in nature and should be funded by sources other than the assessment.

GENERAL BENEFIT =

- 2.2 % (OUTSIDE THE FORMER DISTRICT)
- + 0.0% (INSIDE THE FORMER DISTRICT INDIRECT AND DERIVATIVE)
- + 3.7 % (PUBLIC AT LARGE)

=5.9% (TOTAL GENERAL BENEFIT)

The Assessment District's total budget for Fiscal Year 2024-25 is \$2,702,498. Of this total budget amount, the Consolidated District will contribute approximately \$1,169,068 over 55.82% of the total budget from sources other than this assessment. This contribution constitutes significantly more than the 5.9% general benefits estimated by the Assessment Engineer.

Benefit Finding

As noted, the assessment funds will be used to improve fire protection and emergency response services throughout the Assessment District. This Engineer's Report finds that the Services are a significant, tangible benefit that should reasonably and rationally confer more special benefit to properties in the Assessment District than the base assessment rate of \$270.28 per benefit unit.

Zones of Benefit

The Assessment District has been narrowly drawn. The assessments will fund improved fire protection and emergency response services relatively uniformly throughout the Assessment District. Therefore properties of similar type will receive essentially equivalent levels of special benefits and no Zones of Benefit are justified.

The SVTA vs. SCCOSA decision indicates:

In a well-drawn district — limited to only parcels receiving special benefits from the improvement — every parcel within that district receives a shared special benefit. Under section 2, subdivision (i), these benefits can be construed as being general benefits since they are not "particular and distinct" and are not "over and above" the benefits received by other properties "located in the district."



We do not believe that the voters intended to invalidate an assessment district that is narrowly drawn to include only properties directly benefitting from an improvement. Indeed, the ballot materials reflect otherwise. Thus, if an assessment district is narrowly drawn, the fact that a benefit is conferred throughout the district does not make it general rather than special. In that circumstance, the characterization of a benefit may depend on whether the parcel receives a direct advantage from the improvement (e.g., proximity to park) or receives an indirect, derivative advantage resulting from the overall public benefits of the improvement (e.g., general enhancement of the district's property values).

In the assessment, the advantage that each parcel receives from the proposed fire suppression Services is direct, and the boundaries for the Assessment District are narrowly drawn so each parcel receives a similar level of benefit from the improved fire suppression Services. Therefore, the even spread of assessment throughout the Assessment District is indeed consistent with the OSA decision.

Assessment Apportionment

In the process of determining the appropriate method of assessment, the Assessment Engineer considered various alternatives. For example, an assessment only for all residential improved property was considered but was determined to be inappropriate because vacant, commercial, industrial and other properties also receive special benefits from the assessments.

Moreover, a fixed or flat assessment for all properties of similar type was deemed to be inappropriate because larger commercial/industrial properties and residential properties with multiple dwelling units receive a higher degree of benefit than other similarly used properties that are significantly smaller. For two properties used for commercial purposes, there clearly is a higher benefit provided to the larger property in comparison to a smaller commercial property because the larger property generally supports a larger building and has higher numbers of employees, customers and guests that would benefit from improved fire protection and emergency response services. This benefit ultimately flows to the property. Larger parcels, therefore, receive an increased benefit from the assessments.

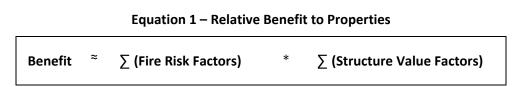
The Assessment Engineer determined that the appropriate method of assessment should be based on the type of property, the relative risk of fire by type of property, the relative size of the property, and the relative damage value of fires by property type. This method is further described below.



Method of Assessment

The next step in apportioning assessments is to determine the relative special benefit for each property. This process involves determining the relative benefit received by each property in relation to a "benchmark" property, a single family detached dwelling on one parcel (one "Single Family Equivalent Benefit Unit" or "SFE"). This SFE methodology is commonly used to distribute assessments in proportion to estimated special benefits and is generally recognized as providing the basis for a fair and appropriate distribution of assessments. In this Engineer's Report, all properties are assigned an SFE value, which is each property's relative benefit in relation to a single family home on one parcel.

The relative benefit to properties from fire related services is:



That is, the benefit conferred to property is the "sum" of the risk factors multiplied by the "sum" of the structure value factors.

Fire Risk Factors

Typical fire assessments are evaluated based upon the fire risk of a certain property type. These evaluations consider factors such as use of structure (e.g. used for cooking), type of structure (centralized heating), etc.

In 2003, the National Fire Protection Association ("NFPA"), one of the pre-eminent authorities on fire protection in the United States, published the 2003 US Fire Problem Overview Report. This report comprehensively tabulates the number of fires for each property type within the United States in the year 1999, and serves as a reasonable and rational basis to determine fire risk.

The number of fires for each property is then divided by the total number of that property type to determine un-normalized fire risk factor. Finally, the risk factors are normalized based upon a factor of 1.00 for a single family property. Table 2 below tabulates the Fire Risk Factors for each property type.



	Normalized Fire Risk
Property Type	Factors
Single Family	1.0000
Multi-Family	1.8081
Commercial/Industrial	3.4403
Office	2.4102
Institutional	6.9004
Storage	20.4131
Agriculture - Orchards & Vineyards	0.4130
Agriculture - Rice & Flood Irrigation	0.4130
Agriculture - Pasture & Row Crops	0.3754
Agriculture - Dairy, Livestock, Animals	0.3379
Range Land & Open Space	0.0650
Vacant	0.2416

Analysis based upon: 2003 US Fire Problem Overview Report, NFPA

Structure Value Factors

The relative value of different property types was evaluated within the Assessment District area to determine the Structure Value Factor according to the following formula:

Equation 2 - Structure Value Factors

		((Structure Weighting Factor * Average Improved Value)
∑ (Structure Value Factors)	*	+ (Land Weighting Factor $*$ Average Total Value))
		[*] (Unit Density Factor)

Where:

"Structure Weighting Factor" = 10 to "weight" relative importance of structure over land.

"Average Improved Value" is average of value of all improvements (e.g. structures), per property type, as provided by County Assessor records.

Land Weighting Factor = 1

"Average Total Value" is average of value of all land + improvements (e.g. structures), per property type, as provided by County Assessor records. County assessor land values were not used directly because experience has shown total values to be more comprehensive.

Unit Density Factor corresponds to values with units (i.e. "per residential unit" or "per acre") based upon effective density of structures on parcels. It is used to correlate relative sizes of lots for different property uses.

Table 3 below is a tabulation of the Structure values for each property type as defined by Equation 2, above.



	Normalized Structure	
Property Type	Value Factor	Unit
Single Family	1.0000	each
Multi-Family	0.0734	res unit
Commercial/Industrial	1.7238	acre
Office	2.0106	acre
Institutional	0.3753	each
Vacant	0.5416	each
Storage	0.1328	acre
Agriculture - Orchards & Vineyards	0.0069	acre
Agriculture - Rice & Flood Irrigation	0.0063	acre
Agriculture - Pasture & Row Crops	0.0063	acre
Agriculture - Dairy, Livestock, Animals	0.0076	acre
Range Land & Open Space	0.0084	acre

Table 3 – Structure Value Factors

An Example of Benefit Calculation

Below is an example of the benefit calculation per Formula 1 for Commercial/Industrial parcels to illustrate the methodology. (A summary of the results of all calculations is given in Table 4):

Commercial/Industrial Example

The benefit is the fire risk times the structure value.

Benefit ⁼ Fire Risk ^{*} Structure Value

The fire risk of commercial/industrial parcels is determined by taking the percentage of all fires in commercial/industrial parcels, and dividing it by the percentage of parcels that are commercial/industrial. The fire percentages are taken from the NFPA 2003 US Fire Problem Overview Report. The resulting figure is normalized relative to the risk of a single family home by taking the percentage of fires in single family homes over the percentage of parcels that are single family homes, and dividing that figure into the commercial/industrial fire risk figure.

Fire Risk = ((% of all fires) / (% of parcels)) / (normalization factor versus Single Family Homes) % of all fires = 9.147% for commercial/industrial, and 67.617% for single family homes % of parcels = 3.366% for commercial/industrial, and 53.408% for single family homes Fire Risk = ((9.147% of all fires) / (3.366% of all parcels)) / ((67.617% of all fires) / (53.408% of all parcels)) Fire Risk = 3.4403



The structure value is determined by analyzing the County Assessor's data and adding the weighted average structure value to the weighted average total value and normalizing the result in relation to a single family home. The weighted average structure value is determined by taking the total improved value for all commercial/industrial parcels in the benefit area, and dividing that number by the total acres for all commercial/industrial parcels in that area to determine the average improved value per acre, and weighting the result by multiplying it by 10. Similarly, the average total value is determined by taking the total acres for all commercial/industrial commercial/industrial parcels in the benefit area, and dividing that number by taking the total value for all commercial/industrial parcels in the benefit area, and dividing that number by taking the total acres for all commercial/industrial parcels in the benefit area, and dividing that number by the total acres for all commercial/industrial parcels in that area, and weighting the result by multiplying it by 1. The weighted average structure value is added to the weighted average total value, and the resulting figure is normalized relative to the risk of a single family home by dividing it by the total improved value of all single family homes in the benefit area and then dividing the result by the average unit density of single family homes (in order to convert this information to acreage).

Structure Value = ((Avg. Structure Value *10)+(Avg. Land Value * 1)) /(normalization factor versus Single Family Homes) *(Avg. Unit Density (to convert to acreage)) Average Structure Value for commercial/industrial = \$1,015,467/acre Average Land Value for commercial/industrial = \$423,572/acre Normalization Factor for Single Family Homes = \$2,270,581 Average Unit Density = 0.37 acres Structure Value = (((\$1,015,467 *10) + (\$423,572 * 1)) / (\$2,270,581)) *(0.37) Structure Value = 1.7238/acre

Since the Benefit is the Fire Risk times the Structure Value, the Commercial/Industrial benefit is 5.930:

Benefit = (3.4403) * (1.7238) = 5.930/acre

Summary of Benefits for Each Property Type

Per Equation 1, the relative special benefit for each property type (the "SFE" or "Single Family Equivalent" Benefit Units) is determined as the product of the normalized Fire Risk Factors and the normalized Structure Value Factors. Table 4 below, summarizes the benefit for each property type.



Property Type	Fire Risk Factors	Structure Value Factors	SFE Factors	Unit
Single Family	1.0000	1.0000	1.0000	each
Multi-Family	1.8081	0.0734	0.1327	res unit
Commercial/Industrial	3.4403	1.7238	5.9302	acre
Office	2.4102	2.0106	4.8458	acre
Institutional	6.9004	0.3753	2.5900	each
Storage	20.4131	0.1328	2.7115	acre
Vacant			0.2500	each
Agriculture - Orchards & Vineyards	0.4130	0.0069	0.0029	acre
Agriculture - Rice & Flood Irrigation	0.4130	0.0063	0.0026	acre
Agriculture - Pasture & Row Crops	0.3754	0.0063	0.0024	acre
Agriculture - Dairy, Livestock, Animals	0.3379	0.0076	0.0026	acre
Range Land & Open Space	0.0650	0.0084	0.0005	acre

*SFE factor has been converted from "Per Acre" to "Per Each Parcel" by multiplying by effective average area.

Residential Properties

All improved residential properties with a single residential dwelling unit are assigned one Single Family Equivalent or 1.0 SFE. Residential properties on parcels that are larger than one acre receive additional benefit and are assigned additional SFEs on an "Agricultural/Rangeland" basis. Detached or attached houses, zero-lot line houses and town homes are included in this category.

Properties with more than one residential unit are designated as multi-family residential properties. These properties benefit from the Services in proportion to the number of dwelling units that occupy each property. The relative benefit for multi-family properties was determined per Equation 1 to be 0.1327 SFEs per residential unit. This rate applies to condominiums as well.

Commercial/Industrial & Office Properties

Commercial and industrial properties are assigned benefit units per acre, since there is a relationship between parcel size, structure size and relative benefits. The relative benefit for commercial and industrial properties was determined per Equation 1 to be 5.9302 SFEs per acre. The relative benefit for office properties was determined per Equation 1 to be 4.8458 SFEs per acre.

Vacant and Undeveloped Properties

The relative benefit for vacant properties was determined per Equation 1 to be 0.2500 SFEs per parcel.

Rangeland & Open Space and Duck Club Properties

The relative benefit for range land & open space properties was determined per Equation 1 to be 0.0005 SFEs per acre.



Agricultural Properties

The relative benefit for agricultural properties requires additional analysis, as required by Government Code 50078 and the unique agricultural properties within the boundaries. This analysis considered how agricultural operations may mitigate risk, onsite or proximate water availability, response time, capability of the fire suppression service, and any other factors which reflect the benefit to the land resulting from the fire suppression service provided. Agricultural properties have been categorized as Agriculture - Orchards & Vineyards, Agriculture - Rice & Flood Irrigation, Agriculture - Pasture & Row Crops, Agriculture - Dairy, Livestock, Animals according to use and other attributes, and have been analyzed for fire risk and structure value per Equation 1. The relative benefit for agricultural properties was determined per Equation 1 to be 0.0029 SFEs per parcel for Agriculture - Orchards & Vineyards, 0.0026 SFEs per parcel for Agriculture - Rice & Flood Irrigation, 0.0024 SFEs per parcel for Agriculture - Pasture & Row Crops, and 0.0026 SFEs per parcel for Agriculture - Dairy, Livestock, Animals.

Other Properties

Institutional properties such as publicly owned properties (and are used as such), for example, churches, are assessed at 2.5900 SFEs per parcel. The relative benefit for storage properties was determined per Equation 1 to be 2.7115 SFEs per acre.

Article XIIID, Section 4 of the California Constitution states that publicly owned properties shall not be exempt from assessment unless there is clear and convincing evidence that those properties receive no special benefit.

All public properties that are specially benefited are assessed. Publicly owned property that is used for purposes similar to private residential, commercial, industrial or institutional uses is benefited and assessed at the same rate as such privately owned property.

Criteria and Policies

This sub-section describes the criteria that shall govern the expenditure of assessment funds and ensures equal levels of benefit for properties of similar type. The criteria established in this Report, as finally confirmed, cannot be substantially modified; however, the Board may adopt additional criteria to further clarify certain criteria or policies established in this Report or to establish additional criteria or policies that do not conflict with this Report.



Duration of Assessment

The Assessment was originally levied for the first time in Fiscal Year 2008-09 and it was to be continued to be levied every year thereafter, so long as the risk of fire on property in the Assessment District remains in existence and the Consolidated District requires funding from the Assessment for its fire suppression Services. As noted previously, because the Assessment and the continuation of the Assessment were approved by property owners in an assessment ballot proceeding, the Assessment can be levied annually after the South Placer Fire Protection District Board of Directors approves an annually updated Engineer's Report, budget for the Assessment, Services to be provided, and other specifics of the Assessment. In addition, the Consolidated District Board of Directors must hold an annual public hearing to continue the Assessment.

Appeals of Assessments Levied to Property

Any property owner who feels that the assessment levied on the subject property is in error as a result of incorrect information being used to apply the foregoing method of assessment or for any other reason may file a written appeal with the Fire Chief of the South Placer Fire Protection District or his or her designee. Any such appeal is limited to correction of an assessment during the then current fiscal year. Upon the filing of any such appeal, the Chief or his or her designee will promptly review the appeal and any information provided by the property owner. If the Chief or his or her designee finds that the assessment should be modified, the appropriate changes shall be made to the assessment roll. If any such changes are approved after the assessment roll has been filed with the County for collection, the Chief or his or her designee is authorized to refund to the property owner the amount of any approved reduction. Any dispute over the decision of the Chief or his or her designee shall be referred to the South Placer Fire Protection District Board of Directors and the decision of the Board shall be final.



Additional Background on Relative Benefit

When property owners are deciding how to cast their ballot for a proposed assessment, each property owner weighs the perceived value of the Services proposed to them and their property with the proposed cost of the assessment to their property. If property owners of a certain type of property are either opposed or in support of the assessment in much greater percentages than owners of other property types, this is an indication that, as a group, these property owners perceive that the proposed assessment has relatively higher or lower "utility" or value to their property relative to owners of other property types. One can also infer from these hypothetical ballot results, that the apportionment of benefit (and assessments) was too high or too low for that property type. In other words, property to exceed the cost of the assessment, and, as a group, whether the determined level of benefit and proposed assessment (the benefit apportionment made by the Assessment Engineer) is consistent with the level of benefits perceived by the owners of their type of property relative to the owners of other types of property.

Assessment Funds Must Be Expended Within the Assessment District Area

The net available assessment funds, after incidental, administrative, financing and other costs, shall be expended exclusively for Services within the boundaries of the Assessment District, namely, the former District area.

Citizens' Oversight Committee

A Citizens' Oversight Committee (the "Citizens' Oversight Committee") will be established for the Assessment District. The Citizens' Oversight Committee shall review potential projects that may be funded by the assessments and shall make recommendations about the expenditure of assessment funds. Members of the Citizens' Oversight Committee will be nominated and approved by the Board of Directors of the Consolidated District. All members of the Citizens' Oversight Committee shall not have conflicts of interest with the Assessment District or the Services funded by the Assessments.



Assessment

WHEREAS, the former Board of Directors of the former Loomis Fire Protection District formed the Fire Protection and Emergency Response Services Assessment District and is proceeding with the proposed continuation of assessments under California Government Code sections 50078 et seq. (the "Code") and Article XIIID of the California Constitution (the "Article");

WHEREAS, the undersigned Engineer of Work has prepared and filed a report presenting an estimate of costs, a diagram for the Assessment District and an assessment of the estimated costs of the Services upon all assessable parcels within the Assessment District;

Now, THEREFORE, the undersigned, by virtue of the power vested in me under said Code and Article and the order of the Board of said Consolidated District, hereby make the following assessment to cover the portion of the estimated cost of said Services, and the costs and expenses incidental thereto to be paid by the Assessment District.

The amount to be paid for said Services and the expense incidental thereto, to be paid by the Assessment District for the Fiscal Year 2024-25 is generally as follows:

FISCAL YEAR 2024-25 BUDGET				
Total for Servicing	\$2,683,068			
Total Incidental Costs	\$19,430			
Less Total Revenue from Other Sources	(\$1,508,401)			
Total Fire Suppression & Protection Services Budget	\$1,194,097			

Table 5 – Summary Cost Estimate

An Assessment Diagram is hereto attached and made a part hereof showing the exterior boundaries of said Assessment district. The distinctive number of each parcel or lot of land in said Assessment district is its Assessor Parcel Number appearing on the Assessment Roll.

I do hereby assess and apportion said net amount of the cost and expenses of said Services, including the costs and expenses incident thereto, upon the parcels and lots of land within said Assessment District, in accordance with the special benefits to be received by each parcel or lot, from the Services, and more particularly set forth in the Cost Estimate and Method of Assessment hereto attached and by reference made a part hereof.



The assessment is subject to an annual adjustment tied to the Consumer Price Index-U for the San Francisco Bay Area as of December of each succeeding year (the "CPI"), with a maximum annual adjustment not to exceed 4%. Any change in the CPI in excess of 4% shall be cumulatively reserved as the "Unused CPI" and shall be used to increase the maximum authorized assessment rate in years in which the CPI is less than 4%. The maximum authorized assessment rate is equal to the maximum assessment rate in the first fiscal year the assessment was levied adjusted annually by the minimum of 1) 4% or 2) the change in the CPI plus any Unused CPI as described above.

The change in the CPI from December 2022 to December 2023 was 2.62% and the Unused CPI carried forward from the previous fiscal year is 1.13%. Therefore, the maximum authorized assessment rate for Fiscal Year 2023-24 is increased to 3.75% which equates to \$270.28 per single family equivalent benefit unit. The estimate of cost and budget in this Engineer's Report proposes assessments for Fiscal Year 2023-24 at the rate of \$270.28, which is equal to the maximum authorized assessment rate.

Since property owners in the Assessment District, in an assessment ballot proceeding, approved the initial fiscal year benefit assessment for special benefits to their property including the CPI adjustment schedule, the assessment may continue to be levied annually and may be adjusted by up to the maximum annual CPI adjustment without any additional assessment ballot proceeding. In the event that in future years the assessments are levied at a rate less than the maximum authorized assessment rate, the assessment rate in a subsequent year may be increased up to the maximum authorized assessment rate without any additional assessment ballot proceeding.

Each parcel or lot of land is described in the Assessment Roll by reference to its parcel number as shown on the Assessor's Maps of the County of Placer for the Fiscal Year 2023-24. For a more particular description of said property, reference is hereby made to the deeds and maps on file and of record in the office of the County Recorder of Placer County.

I hereby place opposite the Assessor Parcel Number for each parcel or lot within the Assessment Roll, the amount of the assessment for the Fiscal Year 2023-24 for each parcel or lot of land within the said Assessment District.

Βv

Dated: May 8, 2024



Engineer of Work

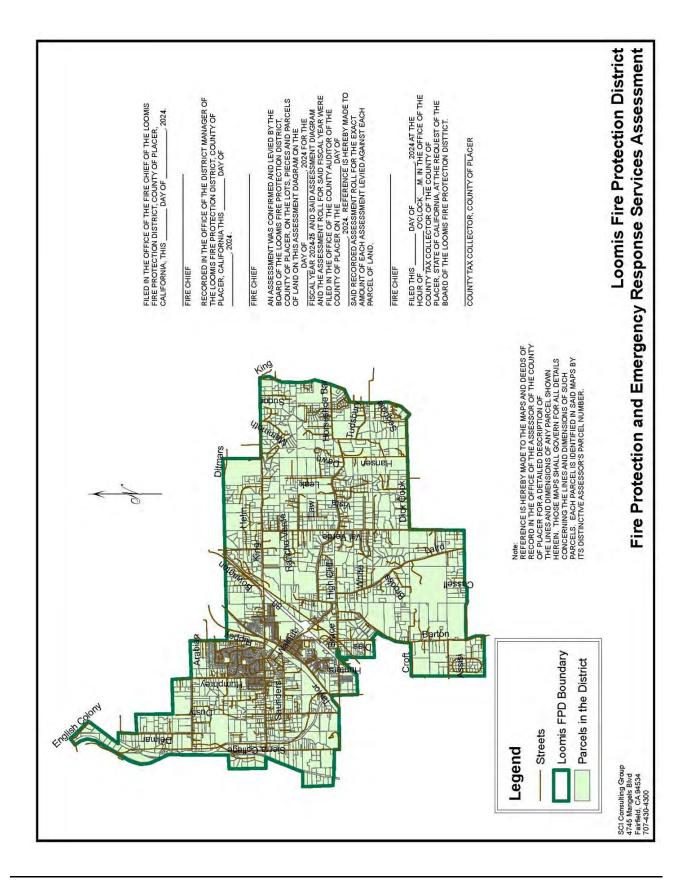
Edric W. H. Kwan, P.E. License No. C062829



Assessment Diagram

The Assessment District includes all properties within the boundaries of the Fire Protection and Emergency Response Services District. The boundaries of the Assessment District are displayed on the following Assessment Diagram. The lines and dimensions of each lot or parcel within the Assessment District are those lines and dimensions as shown on the maps of the Assessor of Placer County, and are incorporated herein by reference, and made a part of this Diagram and this Report.







Appendices

Appendix A – Assessment Roll, Fiscal Year 2024-25

The Assessment Roll is made part of this report and is available for public inspection during normal office hours. Each lot or parcel listed on the Assessment Roll is shown and illustrated on the latest County Assessor records and these records are, by reference, made part of this report. These records shall govern for all details concerning the description of the lots of parcels.



End Notes

¹ Insurance Services Offices Inc.

http://www.rockwall.com/FireDepartment/Insurance%20Services%20Office%20Rating%20Information.pdf

² Institute for Business & Home Safety, "Protect Your Home Against Wildfire Damage," http://www.ibhs.org/publications/view.asp?id=125

³ U.S. Fire Administration, Department of Homeland Security, "America Burning, Recommissioned: Principal Findings and Recommendations," p.1, http://www.usfa.fema.gov/downloads/pdf/abrrep.PDF

⁴ U.S. Fire Administration, Department of Homeland Security, "America Burning, Recommissioned: Principal Findings and Recommendations," p.2, http://www.usfa.fema.gov/downloads/pdf/abrrep.PDF

⁵ Insurance Services Offices Inc., p. 1, http://www.rockwall.com/FireDepartment/Insurance%20Services%20Office%20Rating%20Informati on.pdf

⁶ Weldon, Leslie A. C., "Dealing with Public Concerns in Restoring Fire to the Forest," General Technical Report INT-GTR-341 The Use of Fire in Forest Restoration, U.S. Forest Service, June 1996, p. 3

⁷ U.S. Forest Service, Department of Agriculture, "Social Science to Improve Fuels Management: A Synthesis of Research on Aesthetics and Fuels Management," p. 1, http://ncrs.fs.fed.us/pubs/gtr/gtr_nc261.pdf

⁸ Michigan State University Extension, Ag Experiment Station Special Reports – SR399301 – 07/28/98, "Community Resources and Restraints," p. 9, http://web1.msue.msu.edu/imp/modsr/sr399301.html

⁹ Insurance Services Offices Inc., p. 1, http://www.rockwall.com/FireDepartment/Insurance%20Services%20Office%20Rating%20Informati on.pdf



SOUTH PLACER FIRE DISTRICT INTEROFFICE MEMORANDUM

TO:	BOARD OF DIRECTORS
FROM:	FIRE CHIEF MARK DUERR
SUBJECT:	BOARD MEETING AGENDA STAFF RECOMMENDATIONS
DATE:	WEDNESDAY, MAY 8^{TH} , 2024
CC:	BOARD SECRETARY KATHY MEDEIROS

Agenda Item: FY 2023/2024 3rd Quarter Budget Report:

Action Requested: The Chief recommends a short presentation on the FY 2023/24 budget status.

Background: Staff assembles a budget overview every quarter for information and discussion.

Impact: Informational

Attachments: 3rd Quarter Budget overview sheet, March 2024 Profit and Loss Statement.

Mark Duerr Fire Chief South Placer Fire District

FY 2023/24 3rd Quarter Budget Report (July - March)

Revenue	3rd Quarter	Budgeted	Percentage
General Revenue	\$9,192,937	\$16,007,865	57.4 %
Consolidated Mitigation Revenue	\$399,007	\$306,000	130.4 %
CFAA Staffing Rembursements	\$102,231	\$180,000	56.8 %
Total Revenue	\$9,694,175	\$16,493,865	58.8 %

Expenditures	3rd Quarter	Budgeted	Percentage
Salaries/Benefits (PP 2 -20) 19 PP's	\$8,912,233	\$12,652,861	70.4 %
CFAA Expenditures	\$91,658	\$180,000	50.9 %
Service and Operations	\$1,306,886	\$2,099,066	62.3 %
Fixed Assets	\$15,924	\$95,363	16.7 %
Capital Expenditures	\$953,706	\$1,116,914	85.4 %
Consolidated Mitigation Expenditures	\$146,158	\$784,000	18.6 %
Total Expenditures	\$11,426,565	\$16,928,204	

Report Prepared By Kathy Medeiros April 2024

South Placer Fire District Profit & Loss Statement For the Nine Months Ending Sunday, March 31, 2024

For the Nine Months Ending Sunday, March 31, 2024					
) (TD	DUDOFT	REMAIN	
		YTD	BUDGET	VARIANCE	%
REVENUES					
Secured Property Tax General	0-000-6000-001	\$5,261,265	\$9,567,127	\$4,305,862	45.01%
Unitary & Op Non-Unitary	0-000-6000-002	105,520	191,854	\$4,303,802 86,334	45.00%
Current Unsecured Property Tax	0-000-6000-002	199,255	207,260	8,005	3.86%
Delinquent Secured Property Taxes		199,200	836	836	
	0-000-6000-004	3,534			100.00%
Delilnquent Unsecured Property Tax	0-000-6000-005		2,593	(941)	(36.29%)
Current Supplemental Property Tax	0-000-6000-006	118,390 917	243,400 550	125,010	51.36%
Delinquent Supplemental Property Tax	0-000-6000-008			(367)	(66.77%)
SPFD Special Tax	0-000-6001-000	392,319	713,370	321,051	45.00%
Loomis Special Tax	0-000-6001-001	296,969	539,943	242,974	45.00%
Loomis Fire Protection & Response Assessment	0-000-6002-000	631,175	1,147,591	516,416	45.00%
Railroad Unitary Tax	0-000-6106-000	3,276	5,709	2,433	42.61%
Interest-County	0-000-6950-000	47,700	20,000	(27,700)	(138.50%)
Sect. 5151 Interest Refunded	0-000-6957-000	(42)	(385)	(343)	89.02%
HOPTERS Intergovernmental Revenue	0-000-7000-000	26,182	51,221	25,039	48.89%
Ambulance Services	0-000-8192-000	1,504,413	1,960,000	455,587	23.24%
Uniform Reimbursement	0-000-8193-001	30	100	70	70.00%
Other Miscellaneous	0-000-8193-010	40,570	130,000	89,430	68.79%
Fees For Service & Cost Recovery Charges	0-000-8193-011	375,622	310,000	(65,622)	(21.17%)
4850 Reimbursements	0-000-8193-014	28,481	30,000	1,519	5.06%
Cellular Tower Lease	0-000-8193-015	75,429	107,700	32,271	29.96%
MVA Fees	0-000-8193-016	7,625	7,500	(125)	(1.67%)
Local/State/Federal Grants	0-000-8193-018	74,307	771,496	697,189	90.37%
CFAA Revenues	8197	102,231	180,000	77,769	43.20%
TOTAL GENERAL REVENUES		9,295,168	16,187,865	6,892,696	42.58%
Consolidated Mitigation Fee Revenue	0-000-8267-000	364,980	300,000	(64,980)	(21.66%)
Consolidated Mitigation Interest	0-000-8264-007	34,027	6,000	(28,027)	(467.12%)
TOTAL RESTRICTED MITIGATION REVENUES		399,007	306,000	(93,007)	(30.39%)
TOTAL ALL REVENUES		9,694,175	16,493,865	6,799,689	41.23%
OPERATING EXPENSES					
SALARIES/BENEFITS					
Salaries & Wages	1002:1003	4,509,006	6,684,168	2,175,162	32.54%
Sellback/Admin. & FF's	1004	2,935	105,000	102,065	97.21%
Intern FF/Board/Res.App FF/PT	1005	7,000	20,000	13,000	65.00%
Callback/Overtime-Firefighter	1006	1,141,003	1,000,000	(141,003)	(14.10%)
Comp For Absence/Illness	1007	52,163	25,000	(27,163)	(108.65%)
Out of Grade Pay	1008	0	3,000	3,000	100.00%
Other Payroll	1015	1,500	10,000	8,500	85.00%
Volunteer Length of Service Award	1016	1,000	1,000	0	0.00%
PERS Retirement	1300	818,212	1,151,541	333,329	28.95%
PERS Lump Sum Payment	1302	930,786	930,800	14	0.00%
Employer 457 Def. Comp. Match	1305	17,518	30,000	12,482	41.61%
Employment Taxes (FICA/Medicare/SUI)	1301	85,409	108,649	23,240	21.39%
Workmans Comp. Insurance	1315	375,634	770,000	394,366	51.22%
Agency Share Insurance	1550	755,351	1,230,179	474,828	38.60%
COP Debt Service	1552	112,701	400,404	287,703	71.85%
Labor Legal	2010	38,347	60,000	21,653	36.09%
Uniform Allowance/Cell Phone	2017	60,835	117,320	56,485	48.15%
Employees Assistance Program	2019	2,833	5,800	2,967	51.16%
CFAA Expenditures	1997	91,658	180,000	88,342	49.08%
TOTAL SALARIES/BENEFITS/CFAA	1001	9,003,891	12,832,861	3,828,971	29.84%
		0,000,000		0,020,011	_0.0170
SERVICE & OPERATIONS					
Audit	2020	15,925	15,925	0	0.00%
Propane	2021	1,432	3,750	2,318	61.81%
Employee Physicals/DL/Wellness	2023	72,416	84,550	12,134	14.35%
ParamedicCert.EMT/CPR Classes	2024	1,413	6,140	4,727	76.99%
Ambulance Billing Service	2025	134,131	205,000	70,869	34.57%
Garbage	2026	6,367	12,500	6,133	49.06%
2			, -	-,	

1

South Placer Fire District Profit & Loss Statement For the Nine Months Ending Sunday, March 31, 2024

For the	Nine Months Ending	Sunday, March 31, 2024			
				REMAIN	
		YTD	BUDGET	VARIANCE	%
Gas & Electric	2027	39,705	50,000	10,295	20.59%
Insurance (FAIRA)	2028	147,061	147,061	0	0.00%
Memberships/Subscriptions	2030	16,599	21,183	4,584	21.64%
News Publications & Ads	2032	1,344	2,000	656	32.80%
Sewer	2035	872	7,000	6,128	87.54%
Telephone	2037	31,756	58,076	26,320	45.32%
Training Supplies	2038	5,706	17,500	11,794	67.40%
Business/Conference	2039	4,905	15,000	10,095	67.30%
Education/Training	2040	14,187	25,000	10,813	43.25%
Water	2041	13,368	16,500	3,132	18.98%
Laundry	2042	1,049	1,850	801	43.32%
Legal/Consulting Fees	2043-000	66,654	70,000	3,346	4.78%
Prevention Consulting Fees	2043-001	99,501	95,000	(4,501)	(4.74%)
Petty Cash Fund	2044	0	250	250	100.00%
Pre-Employment Testing/Background Inv.	2045	6,415	20,000	13,585	67.93%
Medical Waste Disposal	2046	2,446	4,500	2,054	45.64%
County Charges (Tax Collection/LAFCO/Refunds)	2050	207,187	203,439	(3,748)	(1.84%)
Food/Drink-Incident Supplies	2053	1,924	7,500	5,576	74.34%
Safety Awards	2055	2,617	7,250	4,633	63.90%
Software Subscriptions	2056	97,183	139,067	41,884	30.12%
Cleaning/Maintenance Supplies	2120	5,215	17,000	11,785	69.33%
Computer Service & Maint.	2122	5,849	12,000	6,151	51.26%
Fire Prevention Supplies	2123	5,281	10,000	4,719	47.19%
Fuel & Oil	2124	79,502	116,000	36,498	31.46%
Medical Supplies	2127	59,381	125,000	65,619	52.50%
Miscellaneous Supplies	2128	32	1,000	968	96.82%
Office Supplies/Computer	2129	2,939	8,000	5,061	63.26%
Oxygen	2130	5,340	8,250	2,910	35.28%
Postage/Shipping	2131	990	2,000	1,010	50.49%
Storage	2132	2,592	3,000	408	13.60%
Uniform Supplies	2133	2,763	14,000	11,237	80.26%
Misc. Firefighting Equip/Supplies	2135	10,273	20,000	9,727	48.64%
Radio Repair	2221	1,454	16,000	14,546	90.91%
Automotive Repairs/Supplies	2222	77,368	125,000	47,632	38.11%
Facilities Maintenance	2225	33,735	98,100	64,365	65.61%
SCBA Maintenance	2226	4,128	12,990	8,862	68.22%
Equipment Service Maintenance	2227	10,182	39,085	28,903	73.95%
Turnout Clothing Maint.	2228	6,789	9,280	2,491	26.84%
Outside Services/Printing	2523	910	1,320	410	31.10%
Bad Debt Expense	8510 + 4521	0	225,000	225,000	100.00%
TOTAL SERVICE & OPERATIONS		1,306,886	2,099,066	792,179	37.74%
FIXED ASSETS					
Facilities,	4456	0	19,758	19,758	100.00%
Firefighting Equipment	4462	4,844	32,000	27,156	84.86%
EMS Equipment	4464	0	15,000	15,000	100.00%
Office & Communication Equipment	4465	8,690	15,500	6,810	43.94%
Shop Equipment	4470	2,390	5,000	2,610	52.21%
Fitness Equipment	4474	0	8,105	8,105	100.00%
TOTAL FIXED ASSETS		15,924	95,363	79,440	83.30%
CAPITAL EXPENDITURES					
Water Tender	0-000-4510-031	446,021	426,000	(20,021)	(4.70%)
Automatic Heart Defibrillators/EKG Monitors	0-000-4511-003	354,814	354,814	0	0.00%
Mobile/Portable Radios	0-000-4511-011	0	68,000	68,000	100.00%
Med Vaults	0-000-4511-035	20,156	21,000	844	4.02%
St. 17 Generator	0-000-4512-032	75,601	160,000	84,399	52.75%
St. 16 Generator	0-000-4512-032	57,114	65,000	7,886	12.13%
Recliners					12.13%
	0-000-4512-047	0	5,000	5,000	
Replace/Waterproof Electric box at tower	0-000-4512-048	0	1,000	1,000	100.00%
App. Bay Heaters	0-000-4512-051	0	5,000	5,000	100.00%
Shop Heat/AC Unit	0-000-4512-052	0	11,100	11,100	100.00%

South Placer Fire District Profit & Loss Statement For the Nine Months Ending Sunday, March 31, 2024

	INITE MOTULE Ending 5	anday, March 51, 20	<u> </u>	REMAIN	ING
		YTD	BUDGET	VARIANCE	%
TOTAL CAPITAL EXPENDITURES		953,706	1,116,914	163,209	14.61%
TOTAL GENERAL OPERATING EXPENSES	-	11,280,407	16,144,204	4,863,799	30.13%
CONSOLIDATED MITIGATION EXPENDITURES					
Type 1 Engine/PNC Equipment Finance	0-000-4523-021	146,158	147,000	842	0.57%
Tablet Command	0-000-4523-054	0	112,000	112,000	100.00%
2023 Ambulance	0-000-4523-059	0	425,000	425,000	100.00%
2023 EMS Chief Vehicle	0-000-4523-060	0	100,000	100,000	100.00%
TOTAL RESTRICTED MITIGATION	-	146,158	784,000	637,842	81.36%
TOTAL ALL EXPENSES	-	11,426,565	16,928,204	5,501,641	32.50%
EXCESS GENERAL REVENUE LESS EXPENDITURES		(1,985,239)	43.661	2,028,897	4,646.93%
EXCESS MITIGATION REVENUE LESS		())	-,	,,	,
MITIGATION EXPENDITURES		252,849	(478,000)	(730,848)	152.90%
COMBINED EXCESS		(1,732,390)	(434,339)	1,298,048	(298.86%)
BEGINNING FUND BALANCES		4,983,795	4,983,795	0	0.00%
ENDING FUND BALANCES	=	3,251,405	4,549,456	1,298,048	28.53%
COMPONENTS OF FUND BALANCE					
Ending FB Consolidated Mit. Reserve	0-000-0565-000	0	(764,006)	(764,006)	100.00%
Ending FB Unassigned	0-000-0554-000	0	(2,128,925)	(2,128,925)	100.00%
Ending FB Res for Imprest Cash	0-000-0555-000	0	(250)	(250)	100.00%
Ending FB Designated for F/A Acq	0-000-0556-000	0	(501,705)	(501,705)	100.00%
Ending FB Facilities	0-000-0557-000	0	(316,487)	(316,487)	100.00%
Ending FB Unassigned Major Equipment	0-000-0558-000	0	(123,627)	(123,627)	100.00%
Ending FB Contingent Reserve	0-000-0559-000	0	(714,457)	(714,457)	100.00%
	-	0	(4,549,457)	(4,549,456)	100.00%

62 ³

SOUTH PLACER FIRE DISTRICT INTEROFFICE MEMORANDUM

BOARD OF DIRECTORS
FIRE CHIEF MARK DUERR
BOARD MEETING AGENDA STAFF RECOMMENDATIONS
WEDNESDAY, MAY 8 TH , 2024
BOARD SECRETARY KATHY MEDEIROS

Agenda Item: Election Services Request:

Action Requested: The Chief recommends approval of the Resolution requesting election services from Placer County for the November 5th, 2024 election. These election services are for four (4) Board of Director positions with expiring terms – two from each District.

Background: This is standard procedure. Before each election, the district must request election services from the Placer County Elections Division. Board members Mike Johnson, Ken Musso, Gregary Grenfell, and Dan Bajtos have expiring terms.

Impact: Election costs estimated at \$35,000 - \$40,000

Attachments: Recommended Resolution No. 09-2023/24 from Placer County Elections.

Mark Duerr Fire Chief South Placer Fire District

NOTICE OF GOVERNING BOARD MEMBER ELECTION AND/OR NOTICE TO SUBMIT MEASURE(S) TO A VOTE OF THE VOTERS

Resolution No. 09-2023/2024

RESOLUTION OF THE GOVERNING BODY OF THE

South Placer Fire Protection District

DECLARING AN ELECTION BE HELD IN ITS JURISDICTION; REQUESTING THE BOARD OF SUPERVISORS TO CONSOLIDATE THIS ELECTION WITH ANY OTHER ELECTION CONDUCTED ON SAID DATE; AND REQUESTING ELECTION SERVICES BY THE COUNTY CLERK.

WHEREAS, this District Governing Body orders an election to be held in its jurisdiction on

November 5, 2024; at which election the issue(s) to be presented to the voters shall be:

NOMINATION OF CANDIDATES FOR THE GOVERNING BODY

1. Said election shall be to fill a vacancy for the following Board Member(s) who resigned and/or whose term(s) expired:

Incumbent's Name	Division Number (if applicable)	Regular/Short Term
Michael Johnson	1	Regular
Kenneth Musso	1	Regular
Gregary Paul Grenfell	2	Regular
Dan Bajtos	2	Regular

2. Said Directors for this District are elected in the following manner:

___At Large.

There are no divisions in the District; all voters within the District vote for all candidates.

X By Division.

Districts are split into areas; only those voters residing in the area may vote for candidates who run in the area.

_ Qualified by Division-Elected at Large.

Directors must qualify to run by living in a specific division, but all voters within the District may vote on all candidates.

_ Qualified by Division-Elected at Large.

Directors must be a landowner. Multiple ownerships can designate single owner to cast vote or cast pro rata share.

- 3. Said District has determined the following election particulars:
- The length of the Candidate Statement shall not exceed <u>200</u> words. (Specify either <u>200</u> or <u>400</u> words)
- The cost of the Candidate Statement shall be paid by the <u>Candidate</u>. (Specify <u>Candidate</u> or <u>District</u>)

MEASURE(S) TO BE SUBMITTED TO THE VOTERS (IF APPLICABLE)

(If this election is strictly for deciding one or more measures and no candidates are to be elected, please complete #4 through #6 below)

- Said District _____ request that the following measure(s) be decided at this election.
 (Specify <u>does</u> or <u>does not</u>)
- Said Governing Board orders the following measure(s) to be put to a vote of the residents of the District:

(See attached wording marked Exhibit(s) _____)

- 5. Said District has determined the following election particulars:
- In the case of a tie vote, the election shall be determined by <u>LOT.</u> (Specify <u>lot</u> or <u>runoff election</u>)
- The County Clerk is <u>requested</u> to provide election services. If the District requests the Placer County Elections Office to provide election services, all applicable costs will be paid for by the District. (Specify <u>requested</u> or <u>not requested</u>)

6. The District hereby certifies that (please check one):

There have been changes to the District boundary lines since our last election as shown on the attached map and/or legal description.

_X__ There have been no District boundary changes since our last election.

BE IT RESOLVED that the Board of Supervisors of the County of Placer is hereby requested to:

1. Consolidate the election with any other applicable election conducted on the same day;

2. Authorize and direct the County Clerk, at Governing Body expense, to provide all necessary election services.

This Resolution shall be considered a Notice of Election and Specification of Election Order if applicable.

PASSED AND ADOPTED by the Governing Body on the 8th day of May, 2024.

AYES:

NOES:

ABSENT:

CHAIR OF THE BOARD

(Seal)

SOUTH PLACER FIRE DISTRICT INTEROFFICE MEMORANDUM

TO:	BOARD OF DIRECTORS
FROM:	CHIEF MARK DUERR
SUBJECT:	BOARD MEETING AGENDA STAFF RECOMMENDATIONS
DATE:	WEDNESDAY, MAY 8 TH , 2024
CC:	BOARD SECRETARY KATHY MEDEIROS

Agenda Item: Fire Risk Management Services (FRMS) Election:

Action Requested: Staff recommends that the Board consider nomination of SPFD personnel for a position on the FRMS board.

Background: The Fire Risk Management Services (FRMS), our Joint Powers Authority for workers' compensation and other benefits, is currently accepting nominations for four expiring positions on the Board of Directors. The newly elected Board Members will serve a term of three years from July 1, 2024, to June 30, 2027. Please note that the deadline for submitting nominations is this **Friday**, **May 10, 2024**.

To qualify for nomination, the nominee must be a member of the District's governing body, Administrative Officer, Fire Chief, or staff person responsible for risk management. Members of the Board must attend and participate in Board of Directors regular and special meetings each fiscal year (July 1 – June 30).

Attachments: None

Mark Duerr Fire Chief South Placer Fire District

SOUTH PLACER FIRE DISTRICT INTEROFFICE MEMORANDUM

BOARD OF DIRECTORS
FIRE CHIEF MARK DUERR
BOARD MEETING AGENDA STAFF RECOMMENDATIONS
WEDNESDAY, MAY 8 TH , 2024
BOARD SECRETARY KATHY MEDEIROS

Agenda Item: Community Facilities District Update (CFD):

Action Requested: Staff will provide an update on the CFD process.

Background: With costs increasing faster than revenues and the District service area growing in population and emergency response volume, the District is seeking innovative ways to increase revenue to be able to continue to deliver services. One of the many concepts being developed is the formation of a Community Facility District. This District would incorporate all new and future developments and apply an ongoing fee, with inflationary protection, to offset the increased demand for District Services.

The District has already initiated the process with the adoption of Policies and Goals at a previous board meeting. At present, our Staff is collaborating with the land use authorities (Placer County and the Town of Loomis) to pass resolutions enabling the formation of the district. Once these resolutions are in place, the Board will take the lead in initiating a resolution of intention for the first property to form the CFD.

Impact: New revenue to offset increased district costs

Attachments: None.

Mark Duerr Fire Chief South Placer Fire District



SOUTH PLACER FIRE DISTRICT PARS Post-Employment Benefits Trust

Account Report for the Period 3/1/2024 to 3/31/2024

Mark Duerr Fire Chief South Placer Fire District 6900 Eureka Rd. Granite Bay, CA 95746

Account Summary

Source	Balance as of 3/1/2024	Contributions	Earnings	Expenses	Distributions	Transfers	Balance as of 3/31/2024
OPEB	\$1,563,933.30	\$0.00	\$33,902.73	\$756.15	\$0.00	\$0.00	\$1,597,079.88
Totals	\$1,563,933.30	\$0.00	\$33,902.73	\$756.15	\$0.00	\$0.00	\$1,597,079.88

Investment Selection

Source

OPEB

Moderate - Strategic Blend

Investment Objective

Source

OPEB

The dual goals of the Moderate Strategy are growth of principal and income. It is expected that dividend and interest income will comprise a significant portion of total return, although growth through capital appreciation is equally important. The portfolio will be allocated between equity and fixed income investments.

Investment Return

				A	nnualized Retur	rn	
Source	1-Month	3-Months	1-Year	3-Years	5-Years	10-Years	Plan's Inception Date
OPEB	2.17%	4.12%	13.82%	2.73%	6.38%	5.71%	5/31/2012

Information as provided by US Bank, Trustee for PARS; Not FDIC Insured; No Bank Guarantee; May Lose Value

Past performance does not guarantee future results. Performance returns may not reflect the deduction of applicable fees, which could reduce returns. Information is deemed reliable but may be subject to change. Investment Return: Annualized rate of return is the return on an investment over a period other than one year multiplied or divided to give a comparable one-year return. Account balances are inclusive of Trust Administration, Trustee and Investment Management fees

Headquarters - 4350 Von Karman Ave., Suite 100, Newport Beach, CA 92660 800.540.6369 Fax 949.250.1250 www.pars.org

SOUTH PLACER FIRE DISTRICT INTEROFFICE MEMORANDUM

BOARD OF DIRECTORS
CHIEF MARK DUERR
BOARD MEETING AGENDA STAFF RECOMMENDATIONS
WEDNESDAY, MAY 8 TH , 2024
BOARD SECRETARY KATHERINE MEDEIROS

Agenda Item: Chiefs Report

Action Requested: Staff recommends a monthly District update.

Background:

- Hiring process
- Municipal Service Review
- Strategic Plan June 17-19
- AFG grant
- SAFER Grant
- Tablet Command
- Open House June 22nd @ Station 20
- Annual Report
- Public survey
- Multi-company night drills @ Station 19

Attachments: None

Impact: Monthly update

Mark Duerr Fire Chief South Placer Fire District